An Assessment of Chemical Contaminants Detected in Passive Water Samplers Deployed in the St. Thomas East End Reserves (STEER)



NOAA National Centers for Coastal Ocean Science Center for Coastal Monitoring and Assessment

Anthony S. Pait
S. Ian Hartwell
Andrew L. Mason
Robert A. Warner
Christopher F.G. Jeffrey
Dennis A. Apeti
Simon J. Pittman

The Nature Conservancy
Anne M. Hoffman

The University of the Virgin Islands
Francis R. Galdo, Jr.









June 2013

NOAA TECHNICAL MEMORANDUM NOS NCCOS 15



Citation

Pait, A.S., S.I. Hartwell, A.L. Mason, F.R. Galdo, Jr., R.A. Warner, C.F.G. Jeffrey, A.M. Hoffman, D.A. Apeti, and S.J. Pittman. 2013. An assessment of chemical contaminants detected in passive water samplers deployed in the St. Thomas East End Reserves (STEER). NOAA Technical Memorandum NOS/NCCOS 157. Silver Spring, MD. 22 pp.

Acknowledgements

The authors wish to acknowledge the support from NOAA's Coral Reef Conservation Program (CRCP) for this project. We would also like to thank Jean-Pierre Oriol, Director of the Department of Planning and Natural Resources (DPNR) Division of Coastal Zone Management, Roy Pemberton, Director along with Renata Platenberg and Stephen Hale of DPNR Division of Fish and Wildlife, Anita Nibbs of DPNR Division of Environmental Protection, Jeanne Brown of The Nature Conservancy, Tyler Smith, Sandra Romano, Kevin Brown, Stanley Lateski, Nikita Thompson and Alexis Sabine of the University of the Virgin Islands (UVI), and Rob Ferguson and Marlon Hibbert of NOAA's CRCP, and Jason Griffith, for help with the planning, logistics, and field work along with interpretation of results. Finally, we would like to acknowledge David Alvarez and Edward Furlong of the US Geological Survey for their analysis of the POCIS and help with interpretation of the results.

Mention of trade names or commercial products does not constitute endorsement or recommendation for their use by the United States Government.

An Assessment of Chemical Contaminants Detected in Passive Water Samplers Deployed in the St. Thomas East End Reserves (STEER)

Anthony S. Pait¹, S. Ian Hartwell¹, Andrew L. Mason¹, Francis R. Galdo Jr.², Robert A. Warner¹, Christopher F. G. Jeffrey¹, Anne M. Hoffman³, Dennis A. Apeti¹, and Simon J. Pittman^{1, 2}

¹NOAA/NOS/National Centers for Coastal Ocean Science Center for Coastal Monitoring and Assessment (CCMA) Coastal Oceanographic Assessment, Status and Trends (COAST) Branch 1305 East/West Highway (SSMC-4, N/SCI-1) Silver Spring, MD 20910

June 2013

²The University of the Virgin Islands St. Thomas, USVI

> ³The Nature Conservancy St. Thomas, USVI

NOAA Technical Memorandum NOS NCCOS 157





United States Department of Commerce

Rebecca Blank Deputy Secretary National Oceanic and Atmospheric Administration

Kathryn Sullivan Acting Under Secretary National Ocean Service Holly Bamford

Assistant Administrator

Abstract

This report is the second in a series from a project to assess land-based sources of pollution (LBSP) and effects in the St. Thomas East End Reserves (STEER) in St. Thomas, USVI, and is the result of a collaborative effort between NOAA's National Centers for Coastal Ocean

Science, the USVI Department of Planning and Natural Resources, the University of the Virgin Islands, and The Nature Conservancy.

Passive water samplers (POCIS) were deployed in the STEER in February 2012. Developed by the US Geological Survey (USGS) as a tool to detect the presence of water soluble contaminants in the environment, POCIS samplers



View into Cowpet Bay, within the St. Thomas East End Reserves (STEER).

were deployed in the STEER at five locations. In addition to the February 2012 deployment, the results from an earlier POCIS deployment in May 2010 in Turpentine Gut, a perennial freshwater stream which drains to the STEER, are also reported.

A total of 26 stormwater contaminants were detected at least once during the February 2012 deployment in the STEER. Detections were high enough to estimate ambient water concentrations for nine contaminants using USGS sampling rate values. From the May 2010 deployment in Turpentine Gut, 31 stormwater contaminants were detected, and ambient water concentrations could be estimated for 17 compounds.

Ambient water concentrations were estimated for a number of contaminants including the detergent/surfactant metabolite 4-tert-octylphenol, phthalate ester plasticizers DEHP and DEP, bromoform, personal care products including menthol, indole, n,n-diethyltoluamide (DEET), along with the animal/plant sterol cholesterol, and the plant sterol beta-sitosterol. Only DEHP appeared to have exceeded a water quality guideline for the protection of aquatic organisms.

Introduction

Located on the southeastern end of the island of St. Thomas, US Virgin Islands, the St. Thomas East End Reserves or STEER is a collection of Marine Reserves and Wildlife Sanctuaries (MRWS) that include Inner Mangrove Lagoon, Cas Cay/Mangrove Lagoon, St James, and Compass Point

Salt Pond MRWS (Figure 1). In recognition of the connectivity of the natural, cultural and economic resources of these four Reserves. along with the need to protect and properly manage the area, the USVI Department of Planning and Natural Resources (DPNR), along with the University of the Virgin Islands (UVI), The Nature Conservancy and a local community group

began development of a comprehensive management plan in 2008 which was subsequently completed in 2011. The STEER represents one of the most recently protected areas designated by the Territorial Government of the USVI, and is part of a larger, territory-wide system of marine protected areas (STEER, 2011).

STEER Environment

The STEER comprises an area of 9.6 km², with approximately 34 km of coastline (STEER, 2011). The western boundary of the STEER includes the Mangrove Lagoon/Benner Bay MRWS (Figure 1); the St. James MRWS forms the eastern boundary which includes the marine habitat surrounding the island of Great St. James and the north shore of Little St. James Island; to the south the STEER is bounded by Cas and Patricia Cays and the southwest corner of Little St. James Island; the northern boundary is primarily the St. Thomas shoreline.

Within the STEER there are extensive mangroves and seagrass beds, along with coral reefs, lagoons and cays. The largest remaining mangrove system in St. Thomas occurs along the shores of Mangrove Lagoon/Benner Bay (IRF 1993). Mangroves offer many ecological benefits including natural buffers against shore erosion and shelter



Figure 1. Individual Reserves that comprise the STEER.

for juvenile fish and other organisms among the mangrove roots (DPNR-DFW, 2005). The extensive areas of seagrass in Benner and Jersey Bays provide habitat for many organisms including juvenile fish, and are an important food source for fish, turtles, birds and sea urchins. Conch feed off the epiphytes on the seagrass leaves (DPNR-DFW, 2005). The STEER also contains significant patch and fringing coral reef areas in Jersey Bay and in an area just south of Cas and Patricia Cays, along with St. James Bay. Species of coral found in the STEER include boulder star coral (Montastraea annularis), brain corals (Diploria spp)., various species of *Porites*, and staghorn coral (*Acropora* cervicornis) (DPNR-DFW, 2005). The STEER is thought to be one of the most valuable nursery areas remaining in St. Thomas, with numerous species of fish and shellfish spending some portion of their lives in the protected areas around the mangrove roots and in the seagrass beds (STEER, 2011).

The watersheds (Jersey Bay and Red Hook watersheds) around the STEER contain a variety of land uses. The Jersey Bay watershed drains to the STEER west of Deck Point. The watershed includes a large active landfill, numerous marinas and resorts, various commercial/industrial activities, an EPA Superfund Site, a horse racetrack, and residential areas served by individual septic systems, all of which have the potential to contribute point and nonpoint source pollution to the STEER. The Red Hook watershed

(east of Deck Point) contains various commercial activities along with numerous marinas and resorts.

The area that borders the western side of Mangrove Lagoon contains the Bovoni Landfill, which serves not only all of St. Thomas, but receives solid waste from St. John as well. The landfill covers approximately 330 acres, with 40 acres directly adjacent to Mangrove Lagoon (IRF, 1993). On the northern side of Mangrove Lagoon is the Clinton Phipps Racetrack. There are also numerous marinas in Benner Bay, serving both residents and transient boaters, along with significant residential areas in the Jersey Bay watershed. Along the north shores of Jersey Bay, Cowpet Bay and Great Bay, are a series of resorts/hotels, condominiums (see inset, page 1) and yacht clubs.

Elevated levels of chemical contaminants have been documented in the STEER watersheds (EPA, 2011). However, the extent of chemical contamination and biological effects or bioeffects in the STEER are currently unknown, but data on land-based sources of pollution (LBSP) and effects are needed in order to make better informed decisions regarding both land use and coastal resource management.

NOAA/NCCOS Involvement in the STEER

At the NOAA Coral Reef Ecosystem Integrated Observing System (CREIOS) Meeting in 2009, representatives from DPNR identified the STEER as a priority area and noted there were significant data and information gaps in terms

of the types of chemical contaminants present, their concentrations, effects, and the overall health of the biological community within the STEER.

With these needs in mind, NOAA's National Centers for Coastal Ocean Science (NCCOS), in partnership with DPNR's Divisions of Coastal Zone Management, Fish and Wildlife, and Environmental Protection, along with the University of the Virgin Islands and The Nature Conservancy, proposed and received funding from NOAA's Coral Reef Conservation Program (CRCP), to develop an

integrated assessment of chemical contamination and biological conditions within the STEER. This work is being done in coordination with development of a watershed management plan and a coastal use assessment

POCIS

Year 1 of the project included the quantification of chemical contaminants in sediments, a bioeffects and benthic infaunal assessment, initiation of monthly sampling for nutrients and total suspended solids (TSS), and sedimentation using sediment traps at five locations within the STEER (Pait et al., 2013).

Work in Year 1 also included the deployment of passive water samplers, specifically Polar Organic Chemical Integrative Samplers or POCIS, developed by the US Geological Survey (USGS). In developing the POCIS, USGS worked to create a system to monitor water soluble contaminants and estimate their water concentrations.

The goals of using the POCIS in the STEER were to assess the presence, and when possible estimate ambient concentrations of specific contaminants, and to evaluate seasonal differences. Although the concentration and effects of chemical contaminants in sediments in the STEER have been reported (Pait et al., 2013), there are many chemical contaminants that don't readily accumulate in sediments, but are toxic to biota (e.g., some current use pesticides). Determining the presence and estimating the concentration of water soluble, specifically stormwater contaminants, provides additional information on stressors present in the STEER. The first deployment of POCIS in the STEER was made in February 2012 during the dry season in St. Thomas; the second deployment was made in September

2012 during the wet season. This report covers results from the first deployment of the POCIS; the results from the second deployment will be covered in a later publication.

The POCIS (Figure 2) is a disk consisting of a sorbent matrix sandwiched between two membrane sheets (Alvarez et al., 2008). The porous membrane sheets allow water to flow through the sorbent, enabling the sorbent material to sequester (accumulate) the contaminants of interest. The sorbent matrix can be tailored to the types of chemical contaminants of interest (e.g., stormwater chemicals or human

use pharmaceuticals). For deployment, the POCIS disks are assembled onto a frame and then placed in the deployment canister (Figure 3).

Many stormwater chemical contaminants, if present in the aquatic environment, are at very low concentrations, typically in the low parts per billion (ppb or ug/L) to parts per trillion (ppt or ng/L) ranges. A classic approach for detecting compounds at very low concentrations in the aquatic environment has been to collect, filter and extract large volumes of water, to enable their detection by analytical instrumentation. The POCIS disk, however, can potentially sample tens to hundreds of liters of water during deployment, provid-

ing time-weighted concentration estimates of contaminants present in the water column (Alvarez et al., 2008). This technology also has an advantage over discrete water samples, as POCIS can sequester chemical contaminants that may be present in the water only episodically, such as during storm events or during a small discharge or spill (Alvarez et al., 2008). Typical deployments of the POCIS last approximately 30 days.

The USGS has also devised a method to estimate the ambient water concentration for a number of stormwater contaminants sequestered by the POCIS, using individual sampling rate values (R_s). The R_s values are experimentally determined for each chemical, and incorporated into the following equation:

$$C_{w} = \frac{N}{R_{s}t}$$

where

Figure 2. Example of a POCIS disk. Im-

age courtesy of the USGS.

 $C_{\rm w}$ is the ambient water concentration of the chemical N = the amount of chemical accumulated by the POCIS $R_{\rm c}$ is the sampling rate (L/d), i.e., liters of water cleared of

analyte per day, and t is the number of days of deployment for the POCIS.

The number of days the POCIS is deployed is used in calculating estimated concentrations of the chemicals of interest, providing flexibility in the length of time the POCIS is deployed. Additional information on the development and use of POCIS can be found in Alvarez et al. (2004, 2008).

Materials and Methods

The POCIS deployment canisters containing the POCIS disks (two stormwater POCIS disks per canister) were shipped on ice to the University of the Virgin Islands in sealed solventrinsed metal cans. Upon arrival

at UVI, the cans with the canisters were placed in a freezer until deployment.

The POCIS deployment canisters were placed in the STEER on 16 February 2012 at five locations (Figure 4), by scientists from UVI, and DPNR's Division of Fish and Wildlife. The five sites where the POCIS were deployed are the same targeted (not randomly selected) sites cur-

rently being used for the monthly sampling in the STEER (nutrients, TSS and sedimentation) by UVI, as part of the



Figure 3. A disassembled POCIS deployment canister with the POCIS disks. Image courtesy of the USGS.

project. At each of these sites, sediment traps are attached to rods secured in the sediments. The POCIS deployment canisters were tethered to these same rods, by UVI and DPNR SCUBA divers. An example of one of the POCIS canisters deployed in the STEER can be seen in Figure 5.

A summary of conditions at each site at the time of POCIS canister deployment is provided in Table 1. The depth of the POCIS deploy-

ment canisters ranged from 1 meter at the site in Benner Bay, to 12.2 meters at the site adjacent to Great St. James Island. Each POCIS deployment canister was set between 20 and 50 cm from the bottom.

As part of some preliminary work in 2010, a POCIS deployment canister was placed in Turpentine Gut, the only perennial stream in St. Thomas (Nemeth and Platenberg,




Figure 4. Locations of passive water samplers (POCIS) in the STEER.

2007). Although Turpentine Gut is not within the boundaries of the STEER, it drains directly to Mangrove Lagoon (Figure 4), and is not only a significant source of freshwater to the STEER, but also of sediments (STEER, 2011), and other types of nonpoint source pollution including chemical contaminants.

ment in Turpentine Gut, one field blank was used. After a POCIS deployment canister entered the water, the POCIS field blank was placed back in its protective canister (solvent-rinsed metal container also used for shipping), sealed and then returned to UVI and placed in a freezer.

The POCIS deployment canister in Turpentine Gut was suspended in the water column at a depth of approximately 1.5 meters (Table 1). As with the 2012 deployment, two PO-CIS stormwater disks were included in the deployment canister. NOAA and DPNR Division of Fish and Wildlife personnel placed the POCIS deployment canister approximately 20 meters south of the "Bridge to Nowhere" on the east bank of Turpentine Gut.




Figure 5. POCIS deployment canister (arrow) among the sediment traps at a site in the STEER.

Field blank canisters were used in both the 2012 and

2010 deployments. The field blank, a POCIS disk and frame, was exposed to the air during the time the POCIS canisters were being deployed, in order to assess the presence of airborne contamination.

During the 2012 deployment in the STEER, the same field blank was exposed to the air at each of the five sites, and served as a cumulative field blank. For the 2010 deployThe five POCIS deployment canisters from the STEER were retrieved by UVI and DPNR Division of Fish and Wildlife scientists using SCUBA on 14 March 2012. During the time the POCIS deployment canisters were out of the water, the field blank was again opened and exposed to the air. Once retrieved, the POCIS deployment canisters were returned to their protective canisters, and then placed in the freezer at UVI

until they were shipped on ice along with the field blank to the USGS for analysis. Additional information on POCIS deployment techniques can be found in Alvarez (2010).

At the USGS laboratory, the POCIS disks were removed from the deployment canisters, and dichloromethane and methyl-tert-butyl ether were used to extract the stormwater contaminants accumulated by the POCIS, for analysis.

Table 1. Location and conditions during deployment of the POCIS canisters in February 2012 and May 2010.

Site	Date	Latitude	Longitude	Deployment Depth (m)	Water Conditions
Great St. James (SJ)	2/16/2012	18.30302	-64.83671	12.2	Clear, calm
Cowpet Bay (CB)	2/16/2012	18.31487	-64.84267	5.5	Clear, calm
Rotto Cay (RC)	2/16/2012	18.31331	-64.86423	5.5	Clear, calm
Benner Bay (BB)	2/16/2012	18.3167	-64.8674	1	High turbidity
Mangrove Lagoon (ML)	2/16/2012	18.31385	-64.87988	1.3	High turbidity
Turpentine Gut (2010) (TG)	5/5/2010	18.32046	-64.87719	1.5	Moderate flow, high turbidity

Note - depth of POCIS canister in meters (m)

Table 2. Stormwater contaminants analyzed from the POCIS deployed in the St. Thomas East End Reserves (STEER) in 2012, and from Turpentine Gut (2010).

Compound	Use/Source	Compound	Use/Source
1 1 1 1			
1,4-Dichlorobenzene	Moth repellant, fumigant, deodorizer	Ethyl cıtrate	Plasticizer
1-Methylnapthalene	Alkylated PAH (polycyclic aromatic hydrocarbon)	Fluoranthene	Polycyclic aromatic hydrocarbon (PAH)
2,6-Dimethylnapthalene	Alkylated PAH (polycyclic aromatic hydrocarbon)	Galaxolide (HHCB)	Synthetic fragrance
2-Methylnapthalene	Alkylated PAH (polycyclic aromatic hydrocarbon)	Indole	Component of fragrances
3,4-Dichlorophenyl isocyanate	Degradation product of the herbicide diuron or linuron	Isoborneol	Natural insect repellent
3-Beta-coprostanol	Fecal indicator	Isophorone	Solvent
4-Cumylphenol	Detergent metabolite	Isoquinoline	Flavor and fragrance ingredient
4-n-Octylphenol	Detergent metabolite	Menthol	Decongestant
4-Tert-octylphenol	Detergent metabolite	Metalaxyl	Fungicide
5-Methyl-1H-benzotriazole	Anticorrosive used in antifreeze	Methyl salicylate	Liniment, flavoring agent
Acetophenone	Fragrance used in detergent and tobacco	Metolachlor	Herbicide
Anthracene	Polycyclic aromatic hydrocarbon (PAH)	N,N-diethyltoluamide (DEET)	Mosquito repellent
Anthraquinone	Used in the manufacture of dyes/textiles and seed treatment	Naphthalene	Polycyclic aromatic hydrocarbon (PAH), also a fumigant
Atrazine	Herbicide	NPEO1	Detergent metabolite
Benzo(a)pyrene	Polycyclic aromatic hydrocarbon (PAH)	NPEO2	Detergent metabolite
Benzophenone	Component of perfumes and soaps	OPEO1	Detergent metabolite
Beta-sitosterol	Plant sterol	OPEO2	Detergent metabolite
BHA	Food additive, preservative	Para-cresol	Wood preservative
Bisphenol A	Manufacturing resin	Para-nonylphenol	Detergent metabolite
Bromacil	Herbicide	PBDE-47	Flame retardant
Bromoform	Byproduct of water chlorination	Pentachlorophenol	Wood preservative
Caffeine	Stimulant	Phenanthrene	Polycyclic aromatic hydrocarbon (PAH)
Camphor	Fragrance in personal-care products	Phenol	Disinfectant, manufacturing intermediate
Carbaryl	Insecticide	Prometon	Herbicide
Carbazole	Used in the manufacture of dyes and lubricants	Pyrene	Polycyclic aromatic hydrocarbon (PAH)
Chlorpyrifos	Insecticide	Skatol	Present in feces and coal tar
Cholesterol	Plant/animal sterol	Stigmastanol	Plant sterol
Cotinine	Nicotine metabolite	Tetrachloroethylene	Dry cleaning
Cumene	Paint thinner, used in the production of phenol and acetone	Tonalide (AHTN)	Synthetic fragrance
Diazinon	Insecticide	Tri(2-chloroethyl)phosphate	Plasticizer, flame retardant
Dichlorvos	Insecticide (e.g., used in pet collars)	Tri(dichlorisopropyl)phosphate	Flame retardant
Diethyl phthalate	Plasticizer	Tributylphosphate	Anti-foaming agent, fire retardant
Diethylhexyl phthalate	Plasticizer	Triclosan	Disinfectant, antimicrobial
d-Limonene	Antimicrobial, fungicide, fragrance	Triphenyl phosphate	Plasticizer, flame retardant
Ethanol, 2-butoxy-, phosphate	Flame retardant		

Abbreviations: BHA, Butylated hydroxyanisole, PBDE-47 polybrominated diphenyl ether congener 47; NPEO1, nonlyphenol monoethoxyalte; OPEO2, octylphenol diethoxylate

The analysis of the extracts from the POCIS was carried out using gas chromatography/mass spectrometry in the selected ion monitoring mode, and results were reported in a quantity of each chemical per POCIS extract (i.e., ng/ampoule). The sampling rate values (R_s) mentioned earlier were then used to estimate ambient water concentrations of those compounds found to be above the Quantitation Level. The Quantitation Level is the minimum concentration of the stormwater contaminant in the POCIS extract needed to ensure confidence in the reported values, and ultimately in the estimated ambient water concentration. Additional information on the analysis of the POCIS disks can be found in Alvarez et al. (2008).

The 69 stormwater contaminants analyzed from the POCIS are listed in Table 2, and include a number of pesticides, detergent metabolites, animal and plant sterols, flame retardants, fecal indicators and ingredients in personal care products.

Pesticides include the herbicides atrazine, metolachlor and bromacil, and the insecticides chlorpyrifos, carbaryl, and diazinon. The metabolites of the surfactants/detergents included 4-octylphenol and para-nonylphenol, along with nonyl- and octylphenol polyethoxylates such as NPEO1 (nonylphenol monoethoxylate) and OPEO2 (octylphenol diethoxylate).

The environmentally ubiquitous phthalate ester plasticizers diethyl phthalate (DEP)

and diethylhexyl phthalate or DEHP, are also sequestered by POCIS. DEHP has been linked to endocrine disruption.

A number of animal and plant-related compounds accumulated by the POCIS include the animal/plant sterol cholesterol, and the plant sterols beta-sitosterol and stigmastanol. Fecal indicators 3-beta-coprostanol and skatol are also sequestered by POCIS.

Results and Discussion

The raw data from the POCIS deployed in February 2012 at the five sites in the STEER can be found in Appendix A; the raw data from the May 2010 deployment in Turpentine Gut can be found in Appendix B. These appendices provide the concentration of each contaminant which resulted

from extracting the two POCIS disks in each deployment canister. The units, ng/ampoule, represents the concentration of each analyte in the ampoule of the final extract from the POCIS disks.

A total of 26 stormwater contaminants were detected at least once in the STEER (Appendix A), although the majority (65%) of detections for these 26 were below the Quantitation Level. In Turpentine Gut, 31 stormwater contaminants were detected, a little over half (55%) of these 31 were below the Quantitation Level. Concentrations above the Quantitation Level are used to estimate ambient water concentrations.

Table 3 presents the estimated ambient water concentrations of the stormwater contaminants accumulated by the POCIS disks in the STEER and also in Turpentine Gut. The shading in Table 3 indicates those stormwater contaminants in the POCIS that were high enough to estimate

ambient water concentrations.

The Reporting Limit in Table 3 represents the lower limit for estimating the ambient water concentration of a stormwater contaminant, and is calculated from the Quantitation Level (see Appendix A).

There are fewer stormwater contaminants listed in Table 3 than in Appendix A and B. A number of compounds, including the polycyclic aromatic hydrocarbons (PAHs) such as 1-methylnapthalene, anthracene and benzo(a)pyrene, along with the polybrominated flame retardant

PBDE-47 and the wood preservative pentachlorophenol are not included in Table 3. The POCIS disks are not efficient samplers of these compounds and as a result are only occasionally detected in the POCIS (Alvarez, pers. comm.).



There appear to be few published studies quantifying concentrations of the types of compounds analyzed for this project, particularly in the US Caribbean. The concentrations of stormwater contaminants estimated from this study are compared with recent results from St. John USVI, South Florida, California and also from the northwest Mediterranean Sea.



The Bovoni Landfill in the western end of the STEER receives solid waste from both St. Thomas and St. John.

Table 3. Estimated water column concentrations of stormwater contaminant residues sampled by POCIS in the STEER.

		F	ebruary 2012 I	OCIS Deploym	ent		May 2010 POC	CIS Deployment
	Mangrove Lagoon	Benner Bay	Rotto Cay	Cowpet Bay	Great St. James	Reporting Limit	Turpentine Gut	Reporting Limit
Compound	ng/L	ng/L	ng/L	ng/L	ng/L	ng/L	ng/L	ng/L
1,4-Dichlorobenzene	<rl< td=""><td><rl< td=""><td><rl< td=""><td><rl< td=""><td><rl< td=""><td>130</td><td><rl< td=""><td>100</td></rl<></td></rl<></td></rl<></td></rl<></td></rl<></td></rl<>	<rl< td=""><td><rl< td=""><td><rl< td=""><td><rl< td=""><td>130</td><td><rl< td=""><td>100</td></rl<></td></rl<></td></rl<></td></rl<></td></rl<>	<rl< td=""><td><rl< td=""><td><rl< td=""><td>130</td><td><rl< td=""><td>100</td></rl<></td></rl<></td></rl<></td></rl<>	<rl< td=""><td><rl< td=""><td>130</td><td><rl< td=""><td>100</td></rl<></td></rl<></td></rl<>	<rl< td=""><td>130</td><td><rl< td=""><td>100</td></rl<></td></rl<>	130	<rl< td=""><td>100</td></rl<>	100
3,4-Dichlorophenyl isocyanate (m)	<rl< td=""><td><rl< td=""><td><rl< td=""><td><rl< td=""><td><rl< td=""><td>240</td><td><rl< td=""><td>190</td></rl<></td></rl<></td></rl<></td></rl<></td></rl<></td></rl<>	<rl< td=""><td><rl< td=""><td><rl< td=""><td><rl< td=""><td>240</td><td><rl< td=""><td>190</td></rl<></td></rl<></td></rl<></td></rl<></td></rl<>	<rl< td=""><td><rl< td=""><td><rl< td=""><td>240</td><td><rl< td=""><td>190</td></rl<></td></rl<></td></rl<></td></rl<>	<rl< td=""><td><rl< td=""><td>240</td><td><rl< td=""><td>190</td></rl<></td></rl<></td></rl<>	<rl< td=""><td>240</td><td><rl< td=""><td>190</td></rl<></td></rl<>	240	<rl< td=""><td>190</td></rl<>	190
3-Beta-coprostanol (m)	<rl< td=""><td><rl< td=""><td><rl< td=""><td><rl< td=""><td><rl< td=""><td>240</td><td><rl< td=""><td>190</td></rl<></td></rl<></td></rl<></td></rl<></td></rl<></td></rl<>	<rl< td=""><td><rl< td=""><td><rl< td=""><td><rl< td=""><td>240</td><td><rl< td=""><td>190</td></rl<></td></rl<></td></rl<></td></rl<></td></rl<>	<rl< td=""><td><rl< td=""><td><rl< td=""><td>240</td><td><rl< td=""><td>190</td></rl<></td></rl<></td></rl<></td></rl<>	<rl< td=""><td><rl< td=""><td>240</td><td><rl< td=""><td>190</td></rl<></td></rl<></td></rl<>	<rl< td=""><td>240</td><td><rl< td=""><td>190</td></rl<></td></rl<>	240	<rl< td=""><td>190</td></rl<>	190
4-Cumylphenol (m)	<rl< td=""><td><rl< td=""><td><rl< td=""><td><rl< td=""><td><rl< td=""><td>12</td><td><rl< td=""><td>10</td></rl<></td></rl<></td></rl<></td></rl<></td></rl<></td></rl<>	<rl< td=""><td><rl< td=""><td><rl< td=""><td><rl< td=""><td>12</td><td><rl< td=""><td>10</td></rl<></td></rl<></td></rl<></td></rl<></td></rl<>	<rl< td=""><td><rl< td=""><td><rl< td=""><td>12</td><td><rl< td=""><td>10</td></rl<></td></rl<></td></rl<></td></rl<>	<rl< td=""><td><rl< td=""><td>12</td><td><rl< td=""><td>10</td></rl<></td></rl<></td></rl<>	<rl< td=""><td>12</td><td><rl< td=""><td>10</td></rl<></td></rl<>	12	<rl< td=""><td>10</td></rl<>	10
4-n-Octylphenol (m)	<rl< td=""><td><rl< td=""><td><rl< td=""><td><rl< td=""><td><rl< td=""><td>5.2</td><td><rl< td=""><td>4.2</td></rl<></td></rl<></td></rl<></td></rl<></td></rl<></td></rl<>	<rl< td=""><td><rl< td=""><td><rl< td=""><td><rl< td=""><td>5.2</td><td><rl< td=""><td>4.2</td></rl<></td></rl<></td></rl<></td></rl<></td></rl<>	<rl< td=""><td><rl< td=""><td><rl< td=""><td>5.2</td><td><rl< td=""><td>4.2</td></rl<></td></rl<></td></rl<></td></rl<>	<rl< td=""><td><rl< td=""><td>5.2</td><td><rl< td=""><td>4.2</td></rl<></td></rl<></td></rl<>	<rl< td=""><td>5.2</td><td><rl< td=""><td>4.2</td></rl<></td></rl<>	5.2	<rl< td=""><td>4.2</td></rl<>	4.2
4-Tert-octylphenol	<rl< td=""><td><rl< td=""><td><rl< td=""><td><rl< td=""><td><rl< td=""><td>5.2</td><td>17</td><td>4.2</td></rl<></td></rl<></td></rl<></td></rl<></td></rl<>	<rl< td=""><td><rl< td=""><td><rl< td=""><td><rl< td=""><td>5.2</td><td>17</td><td>4.2</td></rl<></td></rl<></td></rl<></td></rl<>	<rl< td=""><td><rl< td=""><td><rl< td=""><td>5.2</td><td>17</td><td>4.2</td></rl<></td></rl<></td></rl<>	<rl< td=""><td><rl< td=""><td>5.2</td><td>17</td><td>4.2</td></rl<></td></rl<>	<rl< td=""><td>5.2</td><td>17</td><td>4.2</td></rl<>	5.2	17	4.2
5-Methyl-1H-benzotriazole	<rl< td=""><td><rl< td=""><td><rl< td=""><td><rl< td=""><td><rl< td=""><td>110</td><td>140</td><td>86</td></rl<></td></rl<></td></rl<></td></rl<></td></rl<>	<rl< td=""><td><rl< td=""><td><rl< td=""><td><rl< td=""><td>110</td><td>140</td><td>86</td></rl<></td></rl<></td></rl<></td></rl<>	<rl< td=""><td><rl< td=""><td><rl< td=""><td>110</td><td>140</td><td>86</td></rl<></td></rl<></td></rl<>	<rl< td=""><td><rl< td=""><td>110</td><td>140</td><td>86</td></rl<></td></rl<>	<rl< td=""><td>110</td><td>140</td><td>86</td></rl<>	110	140	86
Acetophenone	<rl< td=""><td><rl< td=""><td><rl< td=""><td><rl< td=""><td><rl< td=""><td>29</td><td>41</td><td>24</td></rl<></td></rl<></td></rl<></td></rl<></td></rl<>	<rl< td=""><td><rl< td=""><td><rl< td=""><td><rl< td=""><td>29</td><td>41</td><td>24</td></rl<></td></rl<></td></rl<></td></rl<>	<rl< td=""><td><rl< td=""><td><rl< td=""><td>29</td><td>41</td><td>24</td></rl<></td></rl<></td></rl<>	<rl< td=""><td><rl< td=""><td>29</td><td>41</td><td>24</td></rl<></td></rl<>	<rl< td=""><td>29</td><td>41</td><td>24</td></rl<>	29	41	24
Anthraquinone (m)	<rl< td=""><td><rl< td=""><td><rl< td=""><td><rl< td=""><td><rl< td=""><td>18</td><td><rl< td=""><td>15</td></rl<></td></rl<></td></rl<></td></rl<></td></rl<></td></rl<>	<rl< td=""><td><rl< td=""><td><rl< td=""><td><rl< td=""><td>18</td><td><rl< td=""><td>15</td></rl<></td></rl<></td></rl<></td></rl<></td></rl<>	<rl< td=""><td><rl< td=""><td><rl< td=""><td>18</td><td><rl< td=""><td>15</td></rl<></td></rl<></td></rl<></td></rl<>	<rl< td=""><td><rl< td=""><td>18</td><td><rl< td=""><td>15</td></rl<></td></rl<></td></rl<>	<rl< td=""><td>18</td><td><rl< td=""><td>15</td></rl<></td></rl<>	18	<rl< td=""><td>15</td></rl<>	15
Atrazine	<rl< td=""><td><rl< td=""><td><rl< td=""><td><rl< td=""><td><rl< td=""><td>20</td><td><rl< td=""><td>16</td></rl<></td></rl<></td></rl<></td></rl<></td></rl<></td></rl<>	<rl< td=""><td><rl< td=""><td><rl< td=""><td><rl< td=""><td>20</td><td><rl< td=""><td>16</td></rl<></td></rl<></td></rl<></td></rl<></td></rl<>	<rl< td=""><td><rl< td=""><td><rl< td=""><td>20</td><td><rl< td=""><td>16</td></rl<></td></rl<></td></rl<></td></rl<>	<rl< td=""><td><rl< td=""><td>20</td><td><rl< td=""><td>16</td></rl<></td></rl<></td></rl<>	<rl< td=""><td>20</td><td><rl< td=""><td>16</td></rl<></td></rl<>	20	<rl< td=""><td>16</td></rl<>	16
Benzophenone	<rl< td=""><td><rl< td=""><td><rl< td=""><td><rl< td=""><td><rl< td=""><td>36</td><td><rl< td=""><td>30</td></rl<></td></rl<></td></rl<></td></rl<></td></rl<></td></rl<>	<rl< td=""><td><rl< td=""><td><rl< td=""><td><rl< td=""><td>36</td><td><rl< td=""><td>30</td></rl<></td></rl<></td></rl<></td></rl<></td></rl<>	<rl< td=""><td><rl< td=""><td><rl< td=""><td>36</td><td><rl< td=""><td>30</td></rl<></td></rl<></td></rl<></td></rl<>	<rl< td=""><td><rl< td=""><td>36</td><td><rl< td=""><td>30</td></rl<></td></rl<></td></rl<>	<rl< td=""><td>36</td><td><rl< td=""><td>30</td></rl<></td></rl<>	36	<rl< td=""><td>30</td></rl<>	30
Beta-sitosterol (m)	<rl< td=""><td><rl< td=""><td>620</td><td><rl< td=""><td><rl< td=""><td>480</td><td><rl< td=""><td>380</td></rl<></td></rl<></td></rl<></td></rl<></td></rl<>	<rl< td=""><td>620</td><td><rl< td=""><td><rl< td=""><td>480</td><td><rl< td=""><td>380</td></rl<></td></rl<></td></rl<></td></rl<>	620	<rl< td=""><td><rl< td=""><td>480</td><td><rl< td=""><td>380</td></rl<></td></rl<></td></rl<>	<rl< td=""><td>480</td><td><rl< td=""><td>380</td></rl<></td></rl<>	480	<rl< td=""><td>380</td></rl<>	380
BHA (m)	<rl< td=""><td><rl< td=""><td><rl< td=""><td><rl< td=""><td><rl< td=""><td>73</td><td><rl< td=""><td>61</td></rl<></td></rl<></td></rl<></td></rl<></td></rl<></td></rl<>	<rl< td=""><td><rl< td=""><td><rl< td=""><td><rl< td=""><td>73</td><td><rl< td=""><td>61</td></rl<></td></rl<></td></rl<></td></rl<></td></rl<>	<rl< td=""><td><rl< td=""><td><rl< td=""><td>73</td><td><rl< td=""><td>61</td></rl<></td></rl<></td></rl<></td></rl<>	<rl< td=""><td><rl< td=""><td>73</td><td><rl< td=""><td>61</td></rl<></td></rl<></td></rl<>	<rl< td=""><td>73</td><td><rl< td=""><td>61</td></rl<></td></rl<>	73	<rl< td=""><td>61</td></rl<>	61
Bisphenol A (m)	<rl< td=""><td><rl< td=""><td><rl< td=""><td><rl< td=""><td><rl< td=""><td>1.9</td><td>6.2</td><td>1.5</td></rl<></td></rl<></td></rl<></td></rl<></td></rl<>	<rl< td=""><td><rl< td=""><td><rl< td=""><td><rl< td=""><td>1.9</td><td>6.2</td><td>1.5</td></rl<></td></rl<></td></rl<></td></rl<>	<rl< td=""><td><rl< td=""><td><rl< td=""><td>1.9</td><td>6.2</td><td>1.5</td></rl<></td></rl<></td></rl<>	<rl< td=""><td><rl< td=""><td>1.9</td><td>6.2</td><td>1.5</td></rl<></td></rl<>	<rl< td=""><td>1.9</td><td>6.2</td><td>1.5</td></rl<>	1.9	6.2	1.5
Bromacil	<rl< td=""><td><rl< td=""><td><rl< td=""><td><rl< td=""><td><rl< td=""><td>72</td><td><rl< td=""><td>60</td></rl<></td></rl<></td></rl<></td></rl<></td></rl<></td></rl<>	<rl< td=""><td><rl< td=""><td><rl< td=""><td><rl< td=""><td>72</td><td><rl< td=""><td>60</td></rl<></td></rl<></td></rl<></td></rl<></td></rl<>	<rl< td=""><td><rl< td=""><td><rl< td=""><td>72</td><td><rl< td=""><td>60</td></rl<></td></rl<></td></rl<></td></rl<>	<rl< td=""><td><rl< td=""><td>72</td><td><rl< td=""><td>60</td></rl<></td></rl<></td></rl<>	<rl< td=""><td>72</td><td><rl< td=""><td>60</td></rl<></td></rl<>	72	<rl< td=""><td>60</td></rl<>	60
Bromoform	230	84	230	160	160	49	<rl< td=""><td>41</td></rl<>	41
Caffeine	<rl< td=""><td><rl< td=""><td><rl< td=""><td><rl< td=""><td><rl< td=""><td>19</td><td><rl< td=""><td>16</td></rl<></td></rl<></td></rl<></td></rl<></td></rl<></td></rl<>	<rl< td=""><td><rl< td=""><td><rl< td=""><td><rl< td=""><td>19</td><td><rl< td=""><td>16</td></rl<></td></rl<></td></rl<></td></rl<></td></rl<>	<rl< td=""><td><rl< td=""><td><rl< td=""><td>19</td><td><rl< td=""><td>16</td></rl<></td></rl<></td></rl<></td></rl<>	<rl< td=""><td><rl< td=""><td>19</td><td><rl< td=""><td>16</td></rl<></td></rl<></td></rl<>	<rl< td=""><td>19</td><td><rl< td=""><td>16</td></rl<></td></rl<>	19	<rl< td=""><td>16</td></rl<>	16
Camphor	<rl< td=""><td><rl< td=""><td><rl< td=""><td><rl< td=""><td><rl< td=""><td>35</td><td>45</td><td>29</td></rl<></td></rl<></td></rl<></td></rl<></td></rl<>	<rl< td=""><td><rl< td=""><td><rl< td=""><td><rl< td=""><td>35</td><td>45</td><td>29</td></rl<></td></rl<></td></rl<></td></rl<>	<rl< td=""><td><rl< td=""><td><rl< td=""><td>35</td><td>45</td><td>29</td></rl<></td></rl<></td></rl<>	<rl< td=""><td><rl< td=""><td>35</td><td>45</td><td>29</td></rl<></td></rl<>	<rl< td=""><td>35</td><td>45</td><td>29</td></rl<>	35	45	29
Carbaryl (m)	<rl< td=""><td><rl< td=""><td><rl< td=""><td><rl< td=""><td><rl< td=""><td>35</td><td><rl< td=""><td>29</td></rl<></td></rl<></td></rl<></td></rl<></td></rl<></td></rl<>	<rl< td=""><td><rl< td=""><td><rl< td=""><td><rl< td=""><td>35</td><td><rl< td=""><td>29</td></rl<></td></rl<></td></rl<></td></rl<></td></rl<>	<rl< td=""><td><rl< td=""><td><rl< td=""><td>35</td><td><rl< td=""><td>29</td></rl<></td></rl<></td></rl<></td></rl<>	<rl< td=""><td><rl< td=""><td>35</td><td><rl< td=""><td>29</td></rl<></td></rl<></td></rl<>	<rl< td=""><td>35</td><td><rl< td=""><td>29</td></rl<></td></rl<>	35	<rl< td=""><td>29</td></rl<>	29
Carbazole	<rl< td=""><td><rl< td=""><td><rl< td=""><td><rl< td=""><td><rl< td=""><td>8.1</td><td><rl< td=""><td>6.7</td></rl<></td></rl<></td></rl<></td></rl<></td></rl<></td></rl<>	<rl< td=""><td><rl< td=""><td><rl< td=""><td><rl< td=""><td>8.1</td><td><rl< td=""><td>6.7</td></rl<></td></rl<></td></rl<></td></rl<></td></rl<>	<rl< td=""><td><rl< td=""><td><rl< td=""><td>8.1</td><td><rl< td=""><td>6.7</td></rl<></td></rl<></td></rl<></td></rl<>	<rl< td=""><td><rl< td=""><td>8.1</td><td><rl< td=""><td>6.7</td></rl<></td></rl<></td></rl<>	<rl< td=""><td>8.1</td><td><rl< td=""><td>6.7</td></rl<></td></rl<>	8.1	<rl< td=""><td>6.7</td></rl<>	6.7
Chlorpyrifos	<rl< td=""><td><rl< td=""><td><rl< td=""><td><rl< td=""><td><rl< td=""><td>180</td><td><rl< td=""><td>150</td></rl<></td></rl<></td></rl<></td></rl<></td></rl<></td></rl<>	<rl< td=""><td><rl< td=""><td><rl< td=""><td><rl< td=""><td>180</td><td><rl< td=""><td>150</td></rl<></td></rl<></td></rl<></td></rl<></td></rl<>	<rl< td=""><td><rl< td=""><td><rl< td=""><td>180</td><td><rl< td=""><td>150</td></rl<></td></rl<></td></rl<></td></rl<>	<rl< td=""><td><rl< td=""><td>180</td><td><rl< td=""><td>150</td></rl<></td></rl<></td></rl<>	<rl< td=""><td>180</td><td><rl< td=""><td>150</td></rl<></td></rl<>	180	<rl< td=""><td>150</td></rl<>	150
Cholesterol (m)	<rl< td=""><td>1100</td><td>550</td><td>800</td><td>380</td><td>240</td><td>610</td><td>190</td></rl<>	1100	550	800	380	240	610	190
Cotinine (m)	<rl< td=""><td><rl< td=""><td><rl< td=""><td><rl< td=""><td><rl< td=""><td>70</td><td><rl< td=""><td>58</td></rl<></td></rl<></td></rl<></td></rl<></td></rl<></td></rl<>	<rl< td=""><td><rl< td=""><td><rl< td=""><td><rl< td=""><td>70</td><td><rl< td=""><td>58</td></rl<></td></rl<></td></rl<></td></rl<></td></rl<>	<rl< td=""><td><rl< td=""><td><rl< td=""><td>70</td><td><rl< td=""><td>58</td></rl<></td></rl<></td></rl<></td></rl<>	<rl< td=""><td><rl< td=""><td>70</td><td><rl< td=""><td>58</td></rl<></td></rl<></td></rl<>	<rl< td=""><td>70</td><td><rl< td=""><td>58</td></rl<></td></rl<>	70	<rl< td=""><td>58</td></rl<>	58
Cumene	<rl< td=""><td><rl< td=""><td><rl< td=""><td><rl< td=""><td><rl< td=""><td>16</td><td><rl< td=""><td>13</td></rl<></td></rl<></td></rl<></td></rl<></td></rl<></td></rl<>	<rl< td=""><td><rl< td=""><td><rl< td=""><td><rl< td=""><td>16</td><td><rl< td=""><td>13</td></rl<></td></rl<></td></rl<></td></rl<></td></rl<>	<rl< td=""><td><rl< td=""><td><rl< td=""><td>16</td><td><rl< td=""><td>13</td></rl<></td></rl<></td></rl<></td></rl<>	<rl< td=""><td><rl< td=""><td>16</td><td><rl< td=""><td>13</td></rl<></td></rl<></td></rl<>	<rl< td=""><td>16</td><td><rl< td=""><td>13</td></rl<></td></rl<>	16	<rl< td=""><td>13</td></rl<>	13
Diazinon	<rl< td=""><td><rl< td=""><td><rl< td=""><td><rl< td=""><td><rl< td=""><td>22</td><td><rl< td=""><td>18</td></rl<></td></rl<></td></rl<></td></rl<></td></rl<></td></rl<>	<rl< td=""><td><rl< td=""><td><rl< td=""><td><rl< td=""><td>22</td><td><rl< td=""><td>18</td></rl<></td></rl<></td></rl<></td></rl<></td></rl<>	<rl< td=""><td><rl< td=""><td><rl< td=""><td>22</td><td><rl< td=""><td>18</td></rl<></td></rl<></td></rl<></td></rl<>	<rl< td=""><td><rl< td=""><td>22</td><td><rl< td=""><td>18</td></rl<></td></rl<></td></rl<>	<rl< td=""><td>22</td><td><rl< td=""><td>18</td></rl<></td></rl<>	22	<rl< td=""><td>18</td></rl<>	18
Dichlorvos	<rl< td=""><td><rl< td=""><td><rl< td=""><td><rl< td=""><td><rl< td=""><td>110</td><td><rl< td=""><td>94</td></rl<></td></rl<></td></rl<></td></rl<></td></rl<></td></rl<>	<rl< td=""><td><rl< td=""><td><rl< td=""><td><rl< td=""><td>110</td><td><rl< td=""><td>94</td></rl<></td></rl<></td></rl<></td></rl<></td></rl<>	<rl< td=""><td><rl< td=""><td><rl< td=""><td>110</td><td><rl< td=""><td>94</td></rl<></td></rl<></td></rl<></td></rl<>	<rl< td=""><td><rl< td=""><td>110</td><td><rl< td=""><td>94</td></rl<></td></rl<></td></rl<>	<rl< td=""><td>110</td><td><rl< td=""><td>94</td></rl<></td></rl<>	110	<rl< td=""><td>94</td></rl<>	94
Diethyl phthalate	97	92	72	100	120	20	120	16
Diethylhexyl phthalate	77	66	65	83	300	29	1100	24
d-Limonene	<rl< td=""><td><rl< td=""><td><rl< td=""><td><rl< td=""><td><rl< td=""><td>70</td><td><rl< td=""><td>58</td></rl<></td></rl<></td></rl<></td></rl<></td></rl<></td></rl<>	<rl< td=""><td><rl< td=""><td><rl< td=""><td><rl< td=""><td>70</td><td><rl< td=""><td>58</td></rl<></td></rl<></td></rl<></td></rl<></td></rl<>	<rl< td=""><td><rl< td=""><td><rl< td=""><td>70</td><td><rl< td=""><td>58</td></rl<></td></rl<></td></rl<></td></rl<>	<rl< td=""><td><rl< td=""><td>70</td><td><rl< td=""><td>58</td></rl<></td></rl<></td></rl<>	<rl< td=""><td>70</td><td><rl< td=""><td>58</td></rl<></td></rl<>	70	<rl< td=""><td>58</td></rl<>	58
Ethanol,2-butoxy-,phosphate	<rl< td=""><td><rl< td=""><td><rl< td=""><td><rl< td=""><td><rl< td=""><td>170</td><td>220</td><td>140</td></rl<></td></rl<></td></rl<></td></rl<></td></rl<>	<rl< td=""><td><rl< td=""><td><rl< td=""><td><rl< td=""><td>170</td><td>220</td><td>140</td></rl<></td></rl<></td></rl<></td></rl<>	<rl< td=""><td><rl< td=""><td><rl< td=""><td>170</td><td>220</td><td>140</td></rl<></td></rl<></td></rl<>	<rl< td=""><td><rl< td=""><td>170</td><td>220</td><td>140</td></rl<></td></rl<>	<rl< td=""><td>170</td><td>220</td><td>140</td></rl<>	170	220	140
Ethyl citrate	<rl< td=""><td><rl< td=""><td><rl< td=""><td><rl< td=""><td><rl< td=""><td>4.5</td><td><rl< td=""><td>3.7</td></rl<></td></rl<></td></rl<></td></rl<></td></rl<></td></rl<>	<rl< td=""><td><rl< td=""><td><rl< td=""><td><rl< td=""><td>4.5</td><td><rl< td=""><td>3.7</td></rl<></td></rl<></td></rl<></td></rl<></td></rl<>	<rl< td=""><td><rl< td=""><td><rl< td=""><td>4.5</td><td><rl< td=""><td>3.7</td></rl<></td></rl<></td></rl<></td></rl<>	<rl< td=""><td><rl< td=""><td>4.5</td><td><rl< td=""><td>3.7</td></rl<></td></rl<></td></rl<>	<rl< td=""><td>4.5</td><td><rl< td=""><td>3.7</td></rl<></td></rl<>	4.5	<rl< td=""><td>3.7</td></rl<>	3.7
Galaxolide (HHCB)	<rl< td=""><td><rl< td=""><td><rl< td=""><td><rl< td=""><td><rl< td=""><td>5.4</td><td>18</td><td>4.4</td></rl<></td></rl<></td></rl<></td></rl<></td></rl<>	<rl< td=""><td><rl< td=""><td><rl< td=""><td><rl< td=""><td>5.4</td><td>18</td><td>4.4</td></rl<></td></rl<></td></rl<></td></rl<>	<rl< td=""><td><rl< td=""><td><rl< td=""><td>5.4</td><td>18</td><td>4.4</td></rl<></td></rl<></td></rl<>	<rl< td=""><td><rl< td=""><td>5.4</td><td>18</td><td>4.4</td></rl<></td></rl<>	<rl< td=""><td>5.4</td><td>18</td><td>4.4</td></rl<>	5.4	18	4.4
ndole	<rl< td=""><td>17</td><td><rl< td=""><td><rl< td=""><td><rl< td=""><td>14</td><td>110</td><td>11</td></rl<></td></rl<></td></rl<></td></rl<>	17	<rl< td=""><td><rl< td=""><td><rl< td=""><td>14</td><td>110</td><td>11</td></rl<></td></rl<></td></rl<>	<rl< td=""><td><rl< td=""><td>14</td><td>110</td><td>11</td></rl<></td></rl<>	<rl< td=""><td>14</td><td>110</td><td>11</td></rl<>	14	110	11
soborneol	<rl< td=""><td><rl< td=""><td><rl< td=""><td><rl< td=""><td><rl< td=""><td>35</td><td><rl< td=""><td>29</td></rl<></td></rl<></td></rl<></td></rl<></td></rl<></td></rl<>	<rl< td=""><td><rl< td=""><td><rl< td=""><td><rl< td=""><td>35</td><td><rl< td=""><td>29</td></rl<></td></rl<></td></rl<></td></rl<></td></rl<>	<rl< td=""><td><rl< td=""><td><rl< td=""><td>35</td><td><rl< td=""><td>29</td></rl<></td></rl<></td></rl<></td></rl<>	<rl< td=""><td><rl< td=""><td>35</td><td><rl< td=""><td>29</td></rl<></td></rl<></td></rl<>	<rl< td=""><td>35</td><td><rl< td=""><td>29</td></rl<></td></rl<>	35	<rl< td=""><td>29</td></rl<>	29
sophorone	<rl< td=""><td><rl< td=""><td><rl< td=""><td><rl< td=""><td><rl< td=""><td>4.5</td><td><rl< td=""><td>3.6</td></rl<></td></rl<></td></rl<></td></rl<></td></rl<></td></rl<>	<rl< td=""><td><rl< td=""><td><rl< td=""><td><rl< td=""><td>4.5</td><td><rl< td=""><td>3.6</td></rl<></td></rl<></td></rl<></td></rl<></td></rl<>	<rl< td=""><td><rl< td=""><td><rl< td=""><td>4.5</td><td><rl< td=""><td>3.6</td></rl<></td></rl<></td></rl<></td></rl<>	<rl< td=""><td><rl< td=""><td>4.5</td><td><rl< td=""><td>3.6</td></rl<></td></rl<></td></rl<>	<rl< td=""><td>4.5</td><td><rl< td=""><td>3.6</td></rl<></td></rl<>	4.5	<rl< td=""><td>3.6</td></rl<>	3.6
soquinoline	<rl< td=""><td><rl< td=""><td><rl< td=""><td><rl< td=""><td><rl< td=""><td>14</td><td><rl< td=""><td>12</td></rl<></td></rl<></td></rl<></td></rl<></td></rl<></td></rl<>	<rl< td=""><td><rl< td=""><td><rl< td=""><td><rl< td=""><td>14</td><td><rl< td=""><td>12</td></rl<></td></rl<></td></rl<></td></rl<></td></rl<>	<rl< td=""><td><rl< td=""><td><rl< td=""><td>14</td><td><rl< td=""><td>12</td></rl<></td></rl<></td></rl<></td></rl<>	<rl< td=""><td><rl< td=""><td>14</td><td><rl< td=""><td>12</td></rl<></td></rl<></td></rl<>	<rl< td=""><td>14</td><td><rl< td=""><td>12</td></rl<></td></rl<>	14	<rl< td=""><td>12</td></rl<>	12
Menthol	<rl< td=""><td>200</td><td><rl< td=""><td><rl< td=""><td><rl< td=""><td>150</td><td><rl< td=""><td>120</td></rl<></td></rl<></td></rl<></td></rl<></td></rl<>	200	<rl< td=""><td><rl< td=""><td><rl< td=""><td>150</td><td><rl< td=""><td>120</td></rl<></td></rl<></td></rl<></td></rl<>	<rl< td=""><td><rl< td=""><td>150</td><td><rl< td=""><td>120</td></rl<></td></rl<></td></rl<>	<rl< td=""><td>150</td><td><rl< td=""><td>120</td></rl<></td></rl<>	150	<rl< td=""><td>120</td></rl<>	120
Metalaxyl	<rl< td=""><td><rl< td=""><td><rl< td=""><td><rl< td=""><td><rl< td=""><td>90</td><td><rl< td=""><td>74</td></rl<></td></rl<></td></rl<></td></rl<></td></rl<></td></rl<>	<rl< td=""><td><rl< td=""><td><rl< td=""><td><rl< td=""><td>90</td><td><rl< td=""><td>74</td></rl<></td></rl<></td></rl<></td></rl<></td></rl<>	<rl< td=""><td><rl< td=""><td><rl< td=""><td>90</td><td><rl< td=""><td>74</td></rl<></td></rl<></td></rl<></td></rl<>	<rl< td=""><td><rl< td=""><td>90</td><td><rl< td=""><td>74</td></rl<></td></rl<></td></rl<>	<rl< td=""><td>90</td><td><rl< td=""><td>74</td></rl<></td></rl<>	90	<rl< td=""><td>74</td></rl<>	74
Methyl salicylate	<rl< td=""><td><rl< td=""><td><rl< td=""><td><rl< td=""><td><rl< td=""><td>30</td><td><rl< td=""><td>25</td></rl<></td></rl<></td></rl<></td></rl<></td></rl<></td></rl<>	<rl< td=""><td><rl< td=""><td><rl< td=""><td><rl< td=""><td>30</td><td><rl< td=""><td>25</td></rl<></td></rl<></td></rl<></td></rl<></td></rl<>	<rl< td=""><td><rl< td=""><td><rl< td=""><td>30</td><td><rl< td=""><td>25</td></rl<></td></rl<></td></rl<></td></rl<>	<rl< td=""><td><rl< td=""><td>30</td><td><rl< td=""><td>25</td></rl<></td></rl<></td></rl<>	<rl< td=""><td>30</td><td><rl< td=""><td>25</td></rl<></td></rl<>	30	<rl< td=""><td>25</td></rl<>	25
Metolachlor	<rl< td=""><td><rl< td=""><td><rl< td=""><td><rl< td=""><td><rl< td=""><td>2.7</td><td><rl< td=""><td>2.2</td></rl<></td></rl<></td></rl<></td></rl<></td></rl<></td></rl<>	<rl< td=""><td><rl< td=""><td><rl< td=""><td><rl< td=""><td>2.7</td><td><rl< td=""><td>2.2</td></rl<></td></rl<></td></rl<></td></rl<></td></rl<>	<rl< td=""><td><rl< td=""><td><rl< td=""><td>2.7</td><td><rl< td=""><td>2.2</td></rl<></td></rl<></td></rl<></td></rl<>	<rl< td=""><td><rl< td=""><td>2.7</td><td><rl< td=""><td>2.2</td></rl<></td></rl<></td></rl<>	<rl< td=""><td>2.7</td><td><rl< td=""><td>2.2</td></rl<></td></rl<>	2.7	<rl< td=""><td>2.2</td></rl<>	2.2
n,n-Diethyltoluamide (DEET)	7.6	<rl< td=""><td><rl< td=""><td><rl< td=""><td><rl< td=""><td>4.9</td><td>95</td><td>4.0</td></rl<></td></rl<></td></rl<></td></rl<>	<rl< td=""><td><rl< td=""><td><rl< td=""><td>4.9</td><td>95</td><td>4.0</td></rl<></td></rl<></td></rl<>	<rl< td=""><td><rl< td=""><td>4.9</td><td>95</td><td>4.0</td></rl<></td></rl<>	<rl< td=""><td>4.9</td><td>95</td><td>4.0</td></rl<>	4.9	95	4.0
NPEO1-total (m)	<rl< td=""><td><rl< td=""><td><rl< td=""><td><rl< td=""><td><rl< td=""><td>100</td><td><rl< td=""><td>83</td></rl<></td></rl<></td></rl<></td></rl<></td></rl<></td></rl<>	<rl< td=""><td><rl< td=""><td><rl< td=""><td><rl< td=""><td>100</td><td><rl< td=""><td>83</td></rl<></td></rl<></td></rl<></td></rl<></td></rl<>	<rl< td=""><td><rl< td=""><td><rl< td=""><td>100</td><td><rl< td=""><td>83</td></rl<></td></rl<></td></rl<></td></rl<>	<rl< td=""><td><rl< td=""><td>100</td><td><rl< td=""><td>83</td></rl<></td></rl<></td></rl<>	<rl< td=""><td>100</td><td><rl< td=""><td>83</td></rl<></td></rl<>	100	<rl< td=""><td>83</td></rl<>	83
NPEO2-total (m)	<rl< td=""><td><rl< td=""><td><rl< td=""><td><rl< td=""><td><rl< td=""><td>170</td><td><rl< td=""><td>140</td></rl<></td></rl<></td></rl<></td></rl<></td></rl<></td></rl<>	<rl< td=""><td><rl< td=""><td><rl< td=""><td><rl< td=""><td>170</td><td><rl< td=""><td>140</td></rl<></td></rl<></td></rl<></td></rl<></td></rl<>	<rl< td=""><td><rl< td=""><td><rl< td=""><td>170</td><td><rl< td=""><td>140</td></rl<></td></rl<></td></rl<></td></rl<>	<rl< td=""><td><rl< td=""><td>170</td><td><rl< td=""><td>140</td></rl<></td></rl<></td></rl<>	<rl< td=""><td>170</td><td><rl< td=""><td>140</td></rl<></td></rl<>	170	<rl< td=""><td>140</td></rl<>	140
OPEO1 (m)	<rl< td=""><td><rl< td=""><td><rl< td=""><td><rl< td=""><td><rl< td=""><td>17</td><td><rl< td=""><td>13</td></rl<></td></rl<></td></rl<></td></rl<></td></rl<></td></rl<>	<rl< td=""><td><rl< td=""><td><rl< td=""><td><rl< td=""><td>17</td><td><rl< td=""><td>13</td></rl<></td></rl<></td></rl<></td></rl<></td></rl<>	<rl< td=""><td><rl< td=""><td><rl< td=""><td>17</td><td><rl< td=""><td>13</td></rl<></td></rl<></td></rl<></td></rl<>	<rl< td=""><td><rl< td=""><td>17</td><td><rl< td=""><td>13</td></rl<></td></rl<></td></rl<>	<rl< td=""><td>17</td><td><rl< td=""><td>13</td></rl<></td></rl<>	17	<rl< td=""><td>13</td></rl<>	13
OPEO2 (m)	<rl< td=""><td><rl< td=""><td><rl< td=""><td><rl< td=""><td><rl< td=""><td>17</td><td>21</td><td>14</td></rl<></td></rl<></td></rl<></td></rl<></td></rl<>	<rl< td=""><td><rl< td=""><td><rl< td=""><td><rl< td=""><td>17</td><td>21</td><td>14</td></rl<></td></rl<></td></rl<></td></rl<>	<rl< td=""><td><rl< td=""><td><rl< td=""><td>17</td><td>21</td><td>14</td></rl<></td></rl<></td></rl<>	<rl< td=""><td><rl< td=""><td>17</td><td>21</td><td>14</td></rl<></td></rl<>	<rl< td=""><td>17</td><td>21</td><td>14</td></rl<>	17	21	14
Para-cresol	<rl< td=""><td><rl< td=""><td><rl< td=""><td><rl< td=""><td><rl< td=""><td>27</td><td>520</td><td>23</td></rl<></td></rl<></td></rl<></td></rl<></td></rl<>	<rl< td=""><td><rl< td=""><td><rl< td=""><td><rl< td=""><td>27</td><td>520</td><td>23</td></rl<></td></rl<></td></rl<></td></rl<>	<rl< td=""><td><rl< td=""><td><rl< td=""><td>27</td><td>520</td><td>23</td></rl<></td></rl<></td></rl<>	<rl< td=""><td><rl< td=""><td>27</td><td>520</td><td>23</td></rl<></td></rl<>	<rl< td=""><td>27</td><td>520</td><td>23</td></rl<>	27	520	23
Para-nonylphenol-total (m)	<rl< td=""><td><rl< td=""><td><rl< td=""><td><rl< td=""><td><rl< td=""><td>76</td><td><rl< td=""><td>63</td></rl<></td></rl<></td></rl<></td></rl<></td></rl<></td></rl<>	<rl< td=""><td><rl< td=""><td><rl< td=""><td><rl< td=""><td>76</td><td><rl< td=""><td>63</td></rl<></td></rl<></td></rl<></td></rl<></td></rl<>	<rl< td=""><td><rl< td=""><td><rl< td=""><td>76</td><td><rl< td=""><td>63</td></rl<></td></rl<></td></rl<></td></rl<>	<rl< td=""><td><rl< td=""><td>76</td><td><rl< td=""><td>63</td></rl<></td></rl<></td></rl<>	<rl< td=""><td>76</td><td><rl< td=""><td>63</td></rl<></td></rl<>	76	<rl< td=""><td>63</td></rl<>	63
Phenol	150	250	<rl< td=""><td>29</td><td><rl< td=""><td>25</td><td>35</td><td>20</td></rl<></td></rl<>	29	<rl< td=""><td>25</td><td>35</td><td>20</td></rl<>	25	35	20
rometon	<rl< td=""><td><rl< td=""><td><rl< td=""><td><rl< td=""><td><rl< td=""><td>10</td><td><rl< td=""><td>9</td></rl<></td></rl<></td></rl<></td></rl<></td></rl<></td></rl<>	<rl< td=""><td><rl< td=""><td><rl< td=""><td><rl< td=""><td>10</td><td><rl< td=""><td>9</td></rl<></td></rl<></td></rl<></td></rl<></td></rl<>	<rl< td=""><td><rl< td=""><td><rl< td=""><td>10</td><td><rl< td=""><td>9</td></rl<></td></rl<></td></rl<></td></rl<>	<rl< td=""><td><rl< td=""><td>10</td><td><rl< td=""><td>9</td></rl<></td></rl<></td></rl<>	<rl< td=""><td>10</td><td><rl< td=""><td>9</td></rl<></td></rl<>	10	<rl< td=""><td>9</td></rl<>	9
Skatol	<rl< td=""><td><rl< td=""><td><rl< td=""><td><rl< td=""><td><rl< td=""><td>21</td><td>20</td><td>17</td></rl<></td></rl<></td></rl<></td></rl<></td></rl<>	<rl< td=""><td><rl< td=""><td><rl< td=""><td><rl< td=""><td>21</td><td>20</td><td>17</td></rl<></td></rl<></td></rl<></td></rl<>	<rl< td=""><td><rl< td=""><td><rl< td=""><td>21</td><td>20</td><td>17</td></rl<></td></rl<></td></rl<>	<rl< td=""><td><rl< td=""><td>21</td><td>20</td><td>17</td></rl<></td></rl<>	<rl< td=""><td>21</td><td>20</td><td>17</td></rl<>	21	20	17
Stigmastanol (m)	<rl< td=""><td><rl< td=""><td><rl< td=""><td><rl< td=""><td><rl< td=""><td>240</td><td><rl< td=""><td>190</td></rl<></td></rl<></td></rl<></td></rl<></td></rl<></td></rl<>	<rl< td=""><td><rl< td=""><td><rl< td=""><td><rl< td=""><td>240</td><td><rl< td=""><td>190</td></rl<></td></rl<></td></rl<></td></rl<></td></rl<>	<rl< td=""><td><rl< td=""><td><rl< td=""><td>240</td><td><rl< td=""><td>190</td></rl<></td></rl<></td></rl<></td></rl<>	<rl< td=""><td><rl< td=""><td>240</td><td><rl< td=""><td>190</td></rl<></td></rl<></td></rl<>	<rl< td=""><td>240</td><td><rl< td=""><td>190</td></rl<></td></rl<>	240	<rl< td=""><td>190</td></rl<>	190
etrachloroethylene (m)	<rl< td=""><td><rl< td=""><td><rl< td=""><td><rl< td=""><td><rl< td=""><td>54</td><td><rl< td=""><td>45</td></rl<></td></rl<></td></rl<></td></rl<></td></rl<></td></rl<>	<rl< td=""><td><rl< td=""><td><rl< td=""><td><rl< td=""><td>54</td><td><rl< td=""><td>45</td></rl<></td></rl<></td></rl<></td></rl<></td></rl<>	<rl< td=""><td><rl< td=""><td><rl< td=""><td>54</td><td><rl< td=""><td>45</td></rl<></td></rl<></td></rl<></td></rl<>	<rl< td=""><td><rl< td=""><td>54</td><td><rl< td=""><td>45</td></rl<></td></rl<></td></rl<>	<rl< td=""><td>54</td><td><rl< td=""><td>45</td></rl<></td></rl<>	54	<rl< td=""><td>45</td></rl<>	45
Conalide (AHTN)	<rl< td=""><td><rl< td=""><td><rl< td=""><td><rl< td=""><td><rl< td=""><td>5.2</td><td><rl< td=""><td>4.3</td></rl<></td></rl<></td></rl<></td></rl<></td></rl<></td></rl<>	<rl< td=""><td><rl< td=""><td><rl< td=""><td><rl< td=""><td>5.2</td><td><rl< td=""><td>4.3</td></rl<></td></rl<></td></rl<></td></rl<></td></rl<>	<rl< td=""><td><rl< td=""><td><rl< td=""><td>5.2</td><td><rl< td=""><td>4.3</td></rl<></td></rl<></td></rl<></td></rl<>	<rl< td=""><td><rl< td=""><td>5.2</td><td><rl< td=""><td>4.3</td></rl<></td></rl<></td></rl<>	<rl< td=""><td>5.2</td><td><rl< td=""><td>4.3</td></rl<></td></rl<>	5.2	<rl< td=""><td>4.3</td></rl<>	4.3
Fri(2-chloroethyl)phosphate	<rl< td=""><td><rl< td=""><td><rl< td=""><td><rl< td=""><td><rl< td=""><td>15</td><td><rl< td=""><td>13</td></rl<></td></rl<></td></rl<></td></rl<></td></rl<></td></rl<>	<rl< td=""><td><rl< td=""><td><rl< td=""><td><rl< td=""><td>15</td><td><rl< td=""><td>13</td></rl<></td></rl<></td></rl<></td></rl<></td></rl<>	<rl< td=""><td><rl< td=""><td><rl< td=""><td>15</td><td><rl< td=""><td>13</td></rl<></td></rl<></td></rl<></td></rl<>	<rl< td=""><td><rl< td=""><td>15</td><td><rl< td=""><td>13</td></rl<></td></rl<></td></rl<>	<rl< td=""><td>15</td><td><rl< td=""><td>13</td></rl<></td></rl<>	15	<rl< td=""><td>13</td></rl<>	13
Fri(dichlorisopropyl)phosphate	<rl< td=""><td><rl< td=""><td><rl< td=""><td><rl< td=""><td><rl< td=""><td>190</td><td><rl< td=""><td>150</td></rl<></td></rl<></td></rl<></td></rl<></td></rl<></td></rl<>	<rl< td=""><td><rl< td=""><td><rl< td=""><td><rl< td=""><td>190</td><td><rl< td=""><td>150</td></rl<></td></rl<></td></rl<></td></rl<></td></rl<>	<rl< td=""><td><rl< td=""><td><rl< td=""><td>190</td><td><rl< td=""><td>150</td></rl<></td></rl<></td></rl<></td></rl<>	<rl< td=""><td><rl< td=""><td>190</td><td><rl< td=""><td>150</td></rl<></td></rl<></td></rl<>	<rl< td=""><td>190</td><td><rl< td=""><td>150</td></rl<></td></rl<>	190	<rl< td=""><td>150</td></rl<>	150
Γributylphosphate	<rl< td=""><td><rl< td=""><td><rl< td=""><td><rl< td=""><td><rl< td=""><td>7.9</td><td>7.3</td><td>6.5</td></rl<></td></rl<></td></rl<></td></rl<></td></rl<>	<rl< td=""><td><rl< td=""><td><rl< td=""><td><rl< td=""><td>7.9</td><td>7.3</td><td>6.5</td></rl<></td></rl<></td></rl<></td></rl<>	<rl< td=""><td><rl< td=""><td><rl< td=""><td>7.9</td><td>7.3</td><td>6.5</td></rl<></td></rl<></td></rl<>	<rl< td=""><td><rl< td=""><td>7.9</td><td>7.3</td><td>6.5</td></rl<></td></rl<>	<rl< td=""><td>7.9</td><td>7.3</td><td>6.5</td></rl<>	7.9	7.3	6.5
Triclosan	<rl< td=""><td><rl< td=""><td><rl< td=""><td><rl< td=""><td><rl< td=""><td>4.9</td><td><rl< td=""><td>4.0</td></rl<></td></rl<></td></rl<></td></rl<></td></rl<></td></rl<>	<rl< td=""><td><rl< td=""><td><rl< td=""><td><rl< td=""><td>4.9</td><td><rl< td=""><td>4.0</td></rl<></td></rl<></td></rl<></td></rl<></td></rl<>	<rl< td=""><td><rl< td=""><td><rl< td=""><td>4.9</td><td><rl< td=""><td>4.0</td></rl<></td></rl<></td></rl<></td></rl<>	<rl< td=""><td><rl< td=""><td>4.9</td><td><rl< td=""><td>4.0</td></rl<></td></rl<></td></rl<>	<rl< td=""><td>4.9</td><td><rl< td=""><td>4.0</td></rl<></td></rl<>	4.9	<rl< td=""><td>4.0</td></rl<>	4.0
Γriphenyl phosphate	<rl< td=""><td><rl< td=""><td><rl< td=""><td><rl< td=""><td><rl< td=""><td>47</td><td><rl< td=""><td>39</td></rl<></td></rl<></td></rl<></td></rl<></td></rl<></td></rl<>	<rl< td=""><td><rl< td=""><td><rl< td=""><td><rl< td=""><td>47</td><td><rl< td=""><td>39</td></rl<></td></rl<></td></rl<></td></rl<></td></rl<>	<rl< td=""><td><rl< td=""><td><rl< td=""><td>47</td><td><rl< td=""><td>39</td></rl<></td></rl<></td></rl<></td></rl<>	<rl< td=""><td><rl< td=""><td>47</td><td><rl< td=""><td>39</td></rl<></td></rl<></td></rl<>	<rl< td=""><td>47</td><td><rl< td=""><td>39</td></rl<></td></rl<>	47	<rl< td=""><td>39</td></rl<>	39

Contaminant residues sampled by POCIS in the STEER; concentrations above the Reporting Limit for a compound are indicated by shading. POCIS, polar organic chemical integrative sampler; ng/L, estimated water concentration reported; (m), indicates a highly variable compound; <RL, less than the reporting limit.

From the February 2012 deployment in the STEER, ambient water concentrations could be estimated for nine stormwater contaminants (Table 3). The highest estimated concentration for any of the compounds detected in the STEER was the animal/plant sterol cholesterol at the Benner Bay site (1,100 ng/L), followed by Cowpet Bay (800 ng/L) and Rotto Cay (550 ng/L). Somewhat surprisingly, cholesterol was not detected in the POCIS deployed in Mangrove Lagoon which receives direct input from Turpentine Gut.

Bargar et al. (2013) conducted a study on nearby St. John, in the Virgin Islands National Park and the Virgin Islands Coral Reef National Monument. Cholesterol concentrations detected by Bargar et al. (2013) ranged from 240

ng/L at Round Bay, to 440 ng/L at Whistling Cay in the POCIS deployed, similar to the concentrations found in the STEER. Along the South Florida coast (Miami to Looe Key), concentrations ranged from below the detection limit to 2,896 ng/L (Singh et al. (2010).

Cholesterol is an essential and natural component of cell membranes in animals, and is an ingredient in some personal care products. Cholesterol

is found to a lesser degree in some plant and fungal species, and has sometimes been used as a fecal indicator (Francy et al., 2003).

Another class of stormwater contaminant detected in the STEER by POCIS were two phthalate esters, diethylhexyl phthalate (DEHP), and diethyl phthalate (DEP). Phthalate esters are used to increase the flexibility of plastics, particularly polyvinyl chloride (PVC), and have been used in a variety of products worldwide including table cloths, furniture, toys, medical tubing, personal care products, and food packaging. The highest estimated concentration of DEHP detected in the STEER was 300 ng/L at Great St. James. Due to health concerns regarding DEHP, including evidence that DEHP may be an endocrine disruptor (Gray et al., 2000) and a possible carcinogen (USDHHS, 2011),

the use of DEHP has been reduced or eliminated for some applications.

The highest estimated concentration of DEHP detected in St. John, USVI by Bargar et al. (2013) was 820 ng/L at Whistling Cay, somewhat higher than what was estimated in the current study at Great St. James. As noted earlier, the deployment of the POCIS in the STEER was made in February 2012, during the dry season. Lower rainfall levels would likely lead to less runoff, which in turn could result in lower concentrations of contaminants in the water column. The deployment of POCIS in St. John occurred in May, which Bargar et al. (2013) identified as the beginning of the rainy season.



View into the St. Thomas East End Reserves (STEER).

Alvarez et al. (in press) quantified contaminants of emerging concern at 11 sites along the California coast including the Southern California Bight and San Francisco Bay. The mean estimated concentration of **DEHP** using POCIS was 400 ng/L, somewhat higher than the results in the STEER. and ranged from not detected to 1,100 ng/L. In a study to assess organic

micropollutants in coastal waters from the northwestern Mediterranean Sea (Catalonia to Valenica, Spain), Sánchez-Avila et al. (2012) sampled coastal seawater from 22 sites. DEHP was detected in over 90 percent of the water samples collected. The mean concentration was 145 ng/L, the maximum detected in coastal seawaters was 617 ng/L (Sánchez-Avila et al., 2012).

The highest estimated ambient water concentration of DEP from the STEER was 120 ng/L, at the Great St. James site. The mean concentration of DEP estimated by Alvarez et al. (*in press*) in California from the POCIS was 150 ng/L, similar to the highest estimated concentration in the STEER; the highest concentration estimated by Alvarez et al. (*in press*) was 600 ng/L. In the northwestern Mediterranean, the mean concentration of DEP detected in coastal seawaters was 253 ng/L with a maximum of 483 ng/L. DEP has also been identified as a possible endocrine dis-

ruptor (Cólon et al., 2000). As noted earlier, the phthalate esters are ubiquitous environmental contaminants, and low levels of phthalates also appeared in the POCIS fabrication and field blanks (Appendix A).

Phenol had an estimated ambient water concentration of 250 ng/L at the Benner Bay site, and 150 ng/L in Mangrove Lagoon. Phenol is a common intermediate used in the production of many types of compounds including detergents (e.g., alkylphenols) and plastics. Phenol is also used in oral antiseptics and as a disinfectant. Phenols can be released into the environment through wastewater treatment systems from either the direct use of phenol or degradation of phenolic compounds, and also as leachate from landfills, as materials containing phenols degrade (Masoner and Mashburn, 2004). As with the phthalate esters, phenol was a low level contaminant in the POCIS fabrication and field blanks (Appendix A). Phenol was not detected in the POCIS deployed by Bargar et al. (2013) in St. John.

In the marine environment, the presence of bromoform is often the result of algal metabolism (Palmer and Reason, 2009). In freshwater, bromoform can be an indicator of the effects of chlorination or ozonation of drinking water, or from the chlorination of treated wastewater. The highest estimated bromoform concentration from the POCIS deployed in the STEER was 230 ng/L in Mangrove Lagoon and Rotto Cay, followed by 160 ng/L in Cowpet Bay and Great St. James Bay. In St. John, Bargar et al. (2013) detected concentrations of bromoform ranging from 73 ng/L to 170 ng/L, similar to what was found in the STEER. In their work along the California coast, Alvarez et al. (*in press*), detected concentrations of bromoform ranging from 5 ng/L to 77 ng/L; bromoform was detected in all POCIS samples.

A number of fragrance-related compounds were detected in the POCIS in the STEER as well. Indole is used as a fragrance in personal care and household products (Lawrence and LaFontaine, 2010). The concentration of indole at the Benner Bay site was estimated at 17 ng/L, just above the Reporting Limit of 14 ng/L (Table 3). Indole was detected at two of the four sites in St. John, by Bargar et al. (2013) and the highest estimated concentration was 17 ng/L, the same as the Benner Bay site in the STEER.

A number of other fragrances, including acetophenone, benzophenone, d-limonene, and galaxolide (HHCB) were detected at most of the STEER sites (Appendix A), but the concentrations were below the Reporting Limit (Table 3). Acetophenone and galaxolide were also below the Report-

ing Limit at the sites sampled by POCIS in St. John (Bargar et al., 2013).

Estimates of the concentration of two other personal care product ingredients, including menthol and n,n-diethyltoluamide (DEET) could be made for the STEER. Menthol is used as a decongestant and analgesic and is an ingredient in some cigarettes. There was only one detection of menthol, at an estimated ambient water concentration of 200 ng/L from the POCIS placed in Benner Bay. The menthol could be related to cigarettes, however cotinine, a degradation product of nicotine, was not found in any of the POCIS deployed in the STEER or in Turpentine Gut.

The highest estimated concentration of DEET in the STEER was 7.6 ng/L from the POCIS deployed in Mangrove Lagoon. DEET is an insect repellent and its use would not be surprising given the likely need for protection against mosquitos and other insect pests in the area. In St. John, DEET was detected but it was below the method detection limit (Bargar et al., 2013). On the California coast, DEET was detected in 60 percent of the POCIS deployed, with an average concentration of 10 ng/L, with a maximum concentration of 69 ng/L, lower than in the STEER (Alvarez et al., *in press*). Along the South Florida coast, DEET ranged from not detected to 68 ng/L (Singh et al., 2010).

Finally, an estimated water concentration could be made for beta-sitosterol. The presence of this plant sterol typically results from the decay of plant materials from natural sources, and from the use and decay of paper products. The only occurrence for which an ambient water concentration of beta-sitosterol could be made in the STEER was at Rotto Cay with an estimated concentration of 620 ng/L, although beta-sitosterol was detected (but below the Reporting Limit) at all the other sites.

A comparison of the number of compounds with estimated water concentrations in the STEER can be seen in Figure 5. Turpentine Gut had a greater number of compounds detected than the sites in the STEER. Where the same compound was detected in Turpentine Gut and in the STEER, the estimated concentration was typically higher in Turpentine Gut, but not always.

Although Mangrove Lagoon receives inputs from the Bovoni Landfill through runoff and inputs from surrounding residential/commercial areas and from Turpentine Gut, this did not seem to result in a greater number of stormwater contaminants in Mangrove Lagoon compared to the other POCIS sites in the STEER, as was expected. The sites in the STEER in Figure 5 are ordered in a west to east fash-

ion. There did not appear to be an obvious pattern or gradient in the number of compounds in the STEER, moving west to east away from Turpentine Gut and Mangrove Lagoon. There were four compounds with estimated ambient water concentrations in Mangrove Lagoon, however, there were five compounds each at Benner Bay, Rotto Cay and Cowpet Bay. This also held true for the total number of compounds detected in the POCIS (Appendix A). Additional POCIS, perhaps offshore of these areas would provide more information, including the possibility of gradients.

Estimated Concentrations of Stormwater Contaminants in Turpentine Gut (2010)

The deployment of the POCIS in Turpentine Gut was almost two years earlier than the POCIS deployed in the STEER. In addition, the deployment in Turpentine Gut and the STEER were done at somewhat different times of the year; mid-spring for Turpentine Gut, and mid to late winter for the POCIS deployment in the STEER. Nevertheless, the earlier POCIS deployment in Turpentine Gut provides a useful characterization of stormwater contaminants present in St. Thomas' only perennial stream, and offers the opportunity to make some comparisons to what was found in the STEER.

As noted, ambient water concentrations could be estimated for a greater number of compounds in Turpentine Gut than in the STEER (Figure 5). Disregarding the temporal aspects of the deployment, these findings are not surprising, as Turpentine Gut runs through the heart of the Jersey Bay watershed before it empties into Mangrove Lagoon, and likely receives input from a variety of sources. Land use in the Jersey Bay is roughly 30% low- and mid-density urban development, with the remaining land use primarily forest and shrub (62%) (Cadmus, 2011).

Two compounds, the plasticizer DEHP (1,100 ng/L) and the insect repellent DEET (95 ng/L), had higher estimated ambient water concentrations in Turpentine Gut than in the STEER sites. Both DEHP and DEET are common stormwater/wastewater contaminants, and their appearance in Turpentine Gut is not surprising. The higher DEHP con-

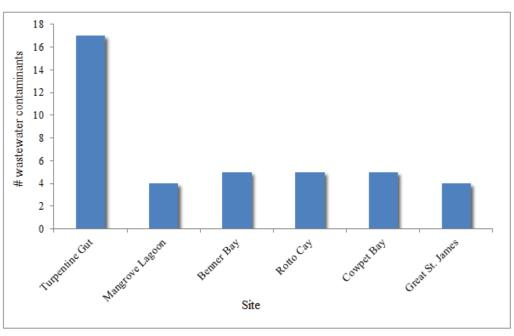


Figure 5. Number of stormwater contaminants with estimated water column concentrations in the STEER and in Turpentine Gut.

centration in Turpentine Gut was similar to the maximum concentration found by Bargar et al. (2013) in St. John (820 ng/L), and was the same as the maximum found by Alvarez et al. (*in press*), along the California coast (1,100 ng/L). The estimated concentration of DEET found in Turpentine Gut was higher than the highest concentrations estimated by Alvarez et al. (*in press*) (69 ng/L) along the California coast, and by Singh et al (2010) (68 ng/L) in South Florida.

There were 10 compounds in the POCIS for which ambient water concentration estimates could be made from Turpentine Gut, that were either not found or were below Reporting Limits at the sites in the STEER. Two of these were the detergent metabolites 4-tert-octylphenol and OPEO2. The estimated concentration of 4-tert-octylphenol in Turpentine Gut was 17 ng/L (Table 3). Bargar et al. (2013) did not detect 4-tert-octylphenol in the POCIS deployed in St. John.

Bisphenol-A is also a plasticizer, used in the production of polycarbonate plastic, and in epoxy resins commonly applied to the insides of food and beverage cans. The estimated ambient water concentration in Turpentine Gut was 6.2 ng/L. Bisphenol-A was detected by Singh et al. (2010) at concentrations up to 190 ng/L in South Florida. In coastal seawater, Sánchez-Avila et al. (2012) detected an average bisphenol-A concentration of 18 ng/L, ranging from 2.3 ng/L to 102 ng/L. Bisphenol-A has also been identified as an endocrine disruptor (Lindholst et al., 2000).

There were three personal care product ingredients detected above the Reporting Limit in Turpentine Gut. Camphor (45

ng/L) and galaxolide (18 ng/L) are fragrance ingredients. Acetophenone, used as a fragrance in laundry detergent and in cigarettes, was also identified in Turpentine Gut at an estimated ambient concentration of 41 ng/L. As noted earlier, acetophenone was detected in the STEER at all sites, but below the Reporting Limit. Along the California coast, galaxolide was present in 80 percent of the POCIS samples, with a mean concentration of 150 ng/L, and acetophenone was also present in 80 percent of the samples from POCIS, with a mean concentration of 11 ng/L (Alvarez et al., *in press*).

The fecal marker 3-methyl-1(H)-indole, or skatol, was detected at an estimated ambient water concentration in Turpentine Gut of 20 ng/L, just above the Reporting Limit of 17 ng/L. A second fecal indicator, 3-beta-coprostanol was also detected in Turpentine Gut (Appendix B), however, at a level too low to estimate a water concentration. The presence of both these fecal indicators from Turpentine Gut would seem indicative of inputs from septic systems and from animal (e.g., dog) waste.

As noted earlier, no cotinine or caffeine was detected in the POCIS deployed in Turpentine Gut or in the STEER, which

Table 4. Comparison of estimated concentrations of stormwater contaminants with available water quality criteria.

Wastewater		Water Quality Criteria			Estimated Concentrations (ug/L) - STEER and Turpentine Gut					
Contaminant	Marin	e (ug/L)	Freshw	ater (ug/L)	Mangrove	Benner	Rotto	Cowpet	St.	Turpentine
Contaminant	Acute	Chronic	Acute	Chronic	Lagoon	Bay	Cay	Bay	James	Gut
Bromoform	_	_	2,300	320	0.023	0.084	0.23	0.16	0.16	_
Diethyl phthalate	2,944	3.4	1,800	110	0.097	0.092	0.072	0.1	0.12	0.12
Diethylhexyl phthalate	400	360	400	0.3-16	0.077	0.066	0.065	0.083	0.3	1.1
Para-cresol	_	_	<230	<13	_	_	_	_	_	0.52
Phenol	5,800	400	10,200	180-320	0.15	0.25	_	0.029	_	0.035
Tetrachloroethylene	10,200	450	830	45	_	_	_	_	_	_

Note: Marine/freshwater criteria and STEER concentrations are in ug/L or parts per billion, to make table more readable. Marine and freshwater criteria represent water guidelines developed by the USEPA and othes. Water Quality Criteria values taken from NOAA Screening Quick Reference Tables (SQuiRTs, Buchman, 2008).

In Turpentine Gut, 5-methyl-1H-benzotriazole was detected at an estimated concentration of 140 ng/L. This compound is used as a corrosion inhibitor especially for copper and its alloys (e.g., brass), and is commonly found in antifreeze formulations for automobiles.

Two flame retardants, ethanol,2-butoxy-,phosphate (220 ng/L), and tributylphosphate (7.3 ng/L) were only found in the Turpentine Gut POCIS. Ethanol,2-butoxy-,phosphate is also used as a plasticizer and an antifoaming agent. In addition to being a flame retardant, tributylphosphate has a number of other uses including as a defoamer in detergent solutions and in paints and adhesives. Alvarez et al. (*in press*), estimated a mean tributylphosphate concentration of 6.6 ng/L along the California coast, similar to the concentration estimated in Turpentine Gut.

Para-cresol, used as a wood preservative, was detected in Turpentine Gut with an estimated water concentration of 520 ng/L. As with a number of the other stormwater contaminants, para-cresol was detected in the POCIS from all sites in the STEER, but was below the Reporting Limit (Appendix A).

was somewhat surprising given the density of the population in this part of St. Thomas, and likely use of these compounds in tobacco products or in caffeinated beverages. Neither of these compounds were detected in POCIS deployed in St. John (Bargar et al., 2013).

Comparison with Water Quality Criteria

Table 4 compares the concentrations of stormwater contaminants quantified in the STEER and Turpentine Gut with available water quality criteria developed by the US Environmental Protection Agency (EPA) and others. It should be noted that the estimated water column concentrations represent ambient concentration, and as such would not reflect peak concentrations as might occur after a rainstorm.

The values in Table 4 for the STEER and Turpentine Gut have been converted to ug/L or ppb, in order to make the table more readable. It can be seen that almost all the estimated water concentrations of the contaminants listed in Table 4 from both the STEER and Turpentine Gut were below, in most cases orders of magnitude below, the criteria listed. The only exception was the plasticizer DEHP from Turpentine Gut. The estimated water concentration in Turpentine Gut (1.1 ug/L or 1,100 ng/L) is above a lower

chronic (longer-term exposure) criteria (0.3 ug/L) listed in Table 4.

Finally, the compound tetrachloroethylene was included in Table 4. Within the watershed that drains to Turpentine Gut and the STEER, is the Tutu Wellfield Superfund Site. The EPA Superfund site was established due to contamination of groundwater and wells in the area by chlorinated volatile organic compounds (CVOC), including tetrachloroethylene. This compound was used extensively for dry cleaning by a textile plant located in the watershed that operated from 1969 to 1982 (EPA, 2011). Contamination of the groundwater along with commercial and private wells in the Tutu area resulted in EPA establishing the Superfund site and installing groundwater treatment systems to remove CVOCs, including tetrachloroethylene (EPA, 2011).

From Table 4, it can be seen that there were no estimated water concentrations for tetrachloroethylene in either Turpentine Gut or in Mangrove Lagoon. There was one detection of tetrachloroethylene from the POCIS deployed adjacent to Great St. James Island, however, the level (30 ng/ampoule) was below the Quantitation Level (Appendix A), that would have allowed an ambient water concentration estimate to be made. The location of this POCIS adjacent to Great St. James, would make a connection to the Tutu Wellfield Superfund Site appear unlikely, due to the distance from the Superfund site, along with the lack of detections in the POCIS deployed in Turpentine Gut and Mangrove Lagoon, both of which are closer to the Superfund site.

Summary and Conclusions

The deployment of five POCIS in the STEER in February 2012, and one in Turpentine Gut in May 2010 provides valuable information on the presence of stormwater contaminants that might be missed if sediments alone were sampled. Although Turpentine Gut is not within the boundaries of the STEER, this perennial stream drains most of the Jersey Bay watershed and empties into the STEER through Mangrove Lagoon. Although the deployment in Turpentine Gut occurred nearly two years before the POCIS were deployed in the STEER, the Turpentine Gut POCIS provides additional information on the presence of stormwater contaminants that can be transported to the STEER via Mangrove Lagoon.

The analysis of the POCIS from both the STEER and Turpentine Gut resulted in the identification of a number of stormwater contaminants, the majority at concentrations below USGS Reporting Limits. Stormwater contaminants including phthalate ester plasticizers, wood preservatives, personal care product/fragrance ingredients, plant sterols

and a fecal indicator were present at levels that enabled estimates of ambient water concentrations. The stormwater contaminants detected appear fairly representative of the low- and mid-density urban development in the watershed.

Significantly, none of the nine pesticides, primarily agricultural use herbicides and insecticides, were detected in the POCIS. This would appear to reflect the low level of agriculture in the watersheds surrounding the STEER and in St. Thomas in general.

A total of 26 stormwater contaminants were detected at least once during the February 2012 deployment at the five sites in the STEER, and estimates of ambient water concentrations could be made for nine of these stormwater contaminants. In Turpentine Gut, 31 contaminants were detected in 2010, and ambient water concentrations could be estimated for 17 of these contaminants. The higher number of contaminants present in Turpentine Gut, including those for which estimated ambient water concentrations could be made, might be expected given that Turpentine Gut drains the primary watershed that empties into the STEER.

The most common contaminants identified in the POCIS were the phthalate ester plasticizers DEP and DEHP. Both were present in the POCIS at all sites, and their concentrations were high enough to estimate ambient water concentrations. Both of these phthalates are ubiquitous environment contaminants, as they have had global use as plasticizers in industry and in the home. The estimated water concentration of DEHP in Turpentine Gut (1,100 ng/L) was above a chronic water quality criteria, and was the only stormwater contaminant found to be above an available water quality criteria. Both DEHP and DEP have been identified as endocrine disruptors.

The wood preservative para-cresol was found in Turpentine Gut at an estimated concentration of 520 ng/L. This compound was also present but below the Reporting Limit at all sites in the STEER, indicating possible widespread use.

Bromoform, a natural byproduct of algal metabolism in marine environments, and byproduct of drinking water or wastewater chlorination, was present in quantifiable levels at all sites in the STEER, but not in Turpentine Gut. This was somewhat surprising, and suggests that the bromoform found in the STEER may be natural, and related to algal metabolism. All estimated concentrations were below established water quality criteria.

A number of fragrance components were also detected in the STEER and in Turpentine Gut. Acetophenone, a fragrance used in detergents and in cigarettes, was detected in Turpentine Gut, and was present at all sites in the STEER, but concentrations could not be estimated as they were below the Reporting Limit. Indole was detected in the POCIS deployed in Benner Bay. The fragrance ingredients camphor and galaxolide were also found at quantifiable levels in Turpentine Gut. Other fragrance compounds including benzophenone, d-limonene and tonalide were present but below the Reporting Limit at all sites. Other personal care products detected included the insect repellent DEET (n,n-diethyltoluamide), methyl salicylate (liniment), and menthol (decongestant).

Finally, the animal/plant sterol cholesterol was detected above the Reporting Limit at all but one site in the STEER and also in Turpentine Gut. The fecal indicator skatol was detected in Turpentine Gut. A second fecal indicator 3-beta coprostanol was detected in Turpentine Gut but below the Reporting Limit.

The POCIS passive water samplers represent a fairly new technology used by NOAA's National Centers for Coastal Ocean Science along with project partners. The use of POCIS provides the opportunity to assess the presence of water soluble chemical contaminants in coral reef environments.

Literature Cited

Alvarez, D.A., J.D. Petty, J.N. Huckins, T.L. Jones-Lepp, D.T. Getting, J.P. Goddard, and S.E. Manahan. 2004. Development of a passive, in situ, integrative sampler for hydrophilic organic contaminants in aquatic environments: Environmental Toxicology and Chemistry. 23:1,640–1,648.

Alvarez, D.A., W.L. Cranor, S.D. Perkins, V.L. Schroeder, S. Werner, E.T. Furlong, and J. Holmes. 2008. Investigation of organic chemicals potentially responsible for mortality and intersex in fish of the North Fork of the Shenandoah River, Virginia, during spring of 2007: U.S. Geological Survey Open-File Report 2008–1093, 16 p.

Alvarez, D.A. 2010. Guidelines for the use of the semiper-meable membrane device (SPMD) and the polar organic chemical integrative sampler (POCIS) in environmental monitoring studies: U.S. Geological Survey, Techniques and Methods 1–D4, 28pp.

Alvarez, D.A., K.A. Maruya, N.G. Dodder, W. Lao, E.T. Furlong, and K.L. Smalling. (*in press*). Occurrence of contaminants of emerging concern along the California coast (2009–10) using passive sampling devices. Marine Pollution Bulletin (2013) http://dx.doi.org/10.1016/j.marpolbul.2013.04.022.

Bargar, T.A., V.H. Garrison, D. Alvarez, and K. Echols. 2013. Contaminants assessment in the coral reefs of Virgin Islands National Park and Virgin Islands Coral Reef Monument. Marine Pollution Bulletin 70(1-2): 281-288.

Cadmus Group, Inc. (Cadmus). 2011. Watershed characterization and planning for pathogen source reduction in the U.S. Virgin Islands. Report prepared for the U.S. Environmental Protection Agency Region 2. Cadmus Task order 17. 95pp.

Cólon, I., D. Caro, C. J. Bourdony, and O. Rosario. 2000. Identification of phthalate esters in the serum of young Puerto Rican girls with premature breast development. Environmental Health Perspectives 108: 895–900.

Department of Planning and Natural Resources, Division of Fish and Wildlife (DPNR-DFW). 2005. Marine resources and fisheries strategic and comprehensive conservation plan. Division of Fish and Wildlife, Department of Planning and Natural Resources, U.S. Virgin Islands. 554 pages.

Francy, D.S., A. M. Gifford, and R. A. Darner. 2003. *Escherichia coli* at Ohio Bathing Beaches - distribution, sources, wastewater indicators, and predictive modeling. Water-Resources Investigations Report 02-4285. 47pp.

Gray, L.E., J. Ostby, J. Fukrr, M. Price, D.N. Veeramachaneni, and L. Parks. 2000. Perinatal exposure to the phthalates DEHP, BBP, and DINP, but not DEP, DMP, or DOTP, alters sexual differentiation of the male rat. Toxicological Science 58(2): 350-365.

Island Resources Foundation (IRF). 1993. Mangrove Lagoon/Benner Bay Area of Particular Concern (APC) and Area for Preservation and Restoration (APR) Management Plan: a comprehensive analytic study. Prepared by Island Resources Foundation, St. Thomas, Virgin Islands, for USVI DPNR/CZM Program. 32 pp.

Lawrence, S.J., and LaFontaine, J.H. 2010. Occurrence of organic wastewater-indicator compounds in urban streams of the Atlanta area, Georgia, 2003–2006: U.S. Geological Survey Scientific Investigations Report 2010–5209, 113pp.

Lindholst, C., K.L. Pedersen, and S.S. Pedersen. 2000 Estrogenic response of bisphenol A in rainbow trout (*Oncorhynchus mykiss*). Aquatic Toxicology 48: 87-94.

Masoner, J.R., and S. L. Mashburn. 2004. Water quality and possible sources of nitrate in the Cimarron Terrace Aquifer, Oklahoma, 2003. Scientific Investigations Report 2004–5221. 60pp.

Nemeth, D. and R. Platenberg. 2007. Diversity of freshwater fish and crustaceans of St. Thomas: watersheds and its relationship to water quality as affected by residential and commercial development. WRRI Project 2006VI73B. Division of Fish and Wildlife, Department of Planning and Natural Resources, St. Thomas. 28 pp.

Pait, A.S., S.I. Hartwell, A.L., Mason, R.A. Warner, C.F.G. Jeffrey, A.M. Hoffman, D.A. Apeti, F.R. Galdo Jr., and S.J. Pittman. 2013. An assessment of chemical contaminants, toxicity and benthic infauna in sediments from the St. Thomas East End Reserves (STEER). NOAA Technical Memorandum NOS NCCOS 156. Silver Spring, MD. 70 pp.

Palmer, C. J., and C. J. Reason. 2009. Relationships of surface bromoform concentrations with mixed layer depth and salinity in the tropical oceans, Global Biogeochemical Cycles, 23, GB2014, doi:10.1029/2008GB003338

Sánchez-Avila, J., R. Tauler, and S. Lacorte. 2012. Organic micropollutants in coastal waters from NW Mediterranean Sea: sources distribution and potential risk. Environment International 46:50-62.

Singh, S.P., A. Azua, A. Chaudhary, S. Khan, K.L. Willett, and P.R. Gardinali. 2010. Occurrence and distribution of steroids, hormones and selected pharmaceuticals in South Florida coastal environments. Ecotoxicology 19:338-350.

St. Thomas East End Reserves (STEER). 2011. Management Plan. Edited by J. Brown, A. Holecek, J. Murray, L. Noori, J.P. Oriol, J. Pierce, R. Platenberg, S. Romano, D. Russo, and C. Settar. 99 pages.

U.S. Department of Human Health and Services (USD-HHS). 2011. Report on carcinogens. Twelfth edition. U.S. Department of Health and Human Services Public Health Service National Toxicology Program. 499pp.

United States Environmental Protection Agency (EPA). 2011. Remediation system evaluation (RSE) Tutu Wellfield Superfund Site St. Thomas, U.S. Virgin Islands. Office of Solid Waste and Emergency Response. EPA-542-R-11-008. 37pp.

Appendix A. Raw data from deployment of POCIS in five locations in the STEER, February 2012.

Compound	Mangrove Lagoon ng/ampoule	Benner Bay ng/ampoule	Rotto Cay ng/ampoule	Cowpet Bay ng/ampoule	Saint James ng/ampoule	Quantitation Level ng/ampoule
1,4-Dichlorobenzene	25.8	LQL	20.3	16.3	20.9	128
1-Methylnapthalene	LQL	LQL	LQL	LQL	8.1	64
2,6-Dimethylnapthalene	LQL	LQL	LQL	LQL	LQL	64
2-Methylnapthalene	9.85	12.9	8.93	LQL	12.6	64
3,4-Dichlorophenyl isocyanate (m)	LQL	LQL	LQL	LQL	LQL	1020
3-Beta-coprostanol (m)	LQL	LQL	LQL	LQL	LQL	512
4-Cumylphenol (m)	LQL	LQL	LQL	LQL	LQL	64
4-n-Octylphenol (m)	LQL	LQL	LQL	LQL	LQL	32
4-Tert-octylphenol	LQL	LQL	LQL	LQL	LQL	32
5-Methyl-1H-benzotriazole	LQL	LQL	LQL	LQL	LQL	512
Acetophenone	91.2	86.3	92.3	79.5	71.5	128
Anthracene	LQL	LQL	LQL	LQL	LQL	32
Anthraquinone (m)	LQL	LQL	LQL	LQL	LQL	64
Atrazine	LQL	LQL	LQL	LQL	LQL	256
Benzo(a)pyrene	LQL	LQL	LQL	LQL	LQL	32
Benzophenone	45.2	58	36.7	32.4	44.6	128
Beta-sitosterol (m)	962	883	1340	728	455	1020
BHA (m)	LQL	LQL	LQL	LQL	LQL	256
Bisphenol A (m)	LQL	LQL	LQL	LQL	LQL	64
Bromacil	LQL	LQL	LQL	LQL	LQL	256
Bromoform	1180	438	1220	844	840	256
Caffeine	LQL	LQL	LQL	LQL	LQL	128
Camphor	LQL	LQL	LQL	LQL	LQL	128
Carbaryl (m)	LQL	LQL	LQL	LQL	LQL	128
Carbazole	LQL	LQL	LQL	LQL	LQL	32
Chlorpyrifos	LQL	LQL	LQL	LQL	LQL	512
Cholesterol (m)	481	2350	1180	1710	808	512
Cotinine (m)	LQL	LQL	LQL	LQL	LQL	128
Cumene	25.8	27.4	27	24.9	13.2	64
Diazinon	LQL	LQL	LQL	LQL	LQL	512
Dichlorvos	LQL	LQL	LQL	LQL	LQL	128
Diethyl phthalate	317	301	236	328	384	64
Diethylhexyl phthalate	170	146	144	183	658	64
d-Limonene	89.1	148	92.2	116	137	256
Ethanol,2-butoxy-,phosphate	LQL	LQL	LQL	LQL	LQL	1020
Ethyl citrate	LQL	LQL	LQL	LQL	LQL	64
Fluoranthene	LQL	LQL	LQL	LQL	LQL	32
Galaxolide (HHCB)	15.4	LQL	16.1	15.9	12.8	62.7

Note: Quantitation level based on lowest standard; two POCIS disks were deployed at each site; m, highly variable compound; LQL, not detected above quantitation level; all results below quantitation level are considered estimated. Surrogates are internal standards used to measure extraction efficiency.

Appendix A. Raw data from deployment of POCIS in five locations in the STEER, February 2012 (continued).

_	NWQL spike	NWQL blank	POCIS field blank	POCIS Fab Blank
Compound	% Recovery	ng/ampoule	ng/ampoule	ng/ampoule
1,4-Dichlorobenzene	84.8	LQL	75.6	LQL
1-Methylnapthalene	76.97	LQL	4.58	LQL
2,6-Dimethylnapthalene	83.35	LQL	LQL	LQL
2-Methylnapthalene	83.87	LQL	8.87	9.65
3,4-Dichlorophenyl isocyanate (m)	64.62	LQL	LQL	LQL
3-Beta-coprostanol (m)	85.38	LQL	LQL	LQL
4-Cumylphenol (m)	100.62	LQL	LQL	LQL
4-n-Octylphenol (m)	88.12	LQL	LQL	LQL
4-Tert-octylphenol	88.28	LQL	LQL	LQL
5-Methyl-1H-benzotriazole	97.18	LQL	LQL	LQL
Acetophenone	87.29	LQL	55	24.7
Anthracene	81.35	LQL	LQL	LQL
Anthraquinone (m)	97.77	LQL	LQL	LQL
Attrazine (III)	83.95	LQL	LQL	LQL
Benzo(a)pyrene	76.24	LQL	LQL	LQL
Benzophenone	87.86	LQL	22.8	23.4
Beta-sitosterol (m)	85.95	LQL	LQL	LQL
BHA (m)	85.33	LQL	LQL	LQL
Bisphenol A (m)	88.15	LQL	LQL	LQL
Bromacil	89.92	LQL	LQL	LQL
Bromoform	83.79	LQL	LQL	LQL
Caffeine	89.39	LQL	LQL	LQL
Camphor	85.15	LQL	LQL	LQL
Carbaryl (m)	89.84	LQL	LQL	LQL
Carbazole	78.75	LQL	LQL	LQL
Chlorpyrifos	78.13	LQL	LQL	LQL
Cholesterol (m)	86.47	LQL	106	LQL
Cotinine (m)	97.82	LQL	LQL	LQL
Cumene	70.75	LQL	LQL	LQL
Diazinon	79.61	LQL	LQL	LQL
Dichlorvos	96.23	LQL	LQL	LQL
Diethyl phthalate	88.47	LQL	148	87.6
Diethylhexyl phthalate	86.56	LQL	189	80
d-Limonene	88.84	LQL	114	65.8
Ethanol,2-butoxy-,phosphate	81.11	LQL	LQL	LQL
Ethyl citrate	93.47	LQL	LQL	LQL
Fluoranthene	74.41	LQL	LQL	LQL
Galaxolide (HHCB)	76.42	LQL	7.74	LQL

Note: Quantitation level based on lowest standard; two POCIS disks were deployed at each site; m, highly variable compound; LQL, not detected above quantitation level; all results below quantitation level are considered estimated. Surrogates are internal standards used to measure extraction efficiency; NWQL, National Water Quality Laboratory.

Appendix A. Raw data from deployment of POCIS in five locations in the STEER, February 2012 (continued).

Compound	Mangrove Lagoon ng/ampoule	Benner Bay	Rotto Cay	Cowpet Bay	Saint James	Quantitation Level ng/ampoule
Сотроина	ng/ampouic	ng/ampoule	ng/ampoule	ng/ampoule	ng/ampouic	ng/ampoule
Indole	LQL	78.3	LQL	22.2	LQL	64
Isoborneol	LQL	LQL	LQL	LQL	LQL	128
Isophorone	LQL	LQL	LQL	LQL	LQL	64
Isoquinoline	LQL	LQL	LQL	LQL	LQL	64
Menthol	LQL	698	LQL	LQL	LQL	512
Metalaxyl	LQL	LQL	LQL	LQL	LQL	256
Methyl salicylate	51.8	44.3	43	38.7	29.6	128
Metolachlor	LQL	LQL	LQL	LQL	LQL	64
N,N-diethyltoluamide (DEET)	99	48.4	16.4	LQL	LQL	64
Naphthalene	20.1	15.8	17.5	17.9	20.2	32
NPEO1 (m)	LQL	LQL	LQL	LQL	LQL	513
NPEO2 (m)	LQL	584	357	368	334	1020
OPEO1 (m)	LQL	LQL	LQL	LQL	LQL	63.4
OPEO2 (m)	LQL	LQL	LQL	LQL	LQL	87
Para-cresol	32.6	70.3	36.2	34.9	37.5	128
Para-nonylphenol (m)	LQL	LQL	LQL	LQL	LQL	455
PBDE-47 (m)	LQL	LQL	LQL	LQL	LQL	67.8
Pentachlorophenol (m)	LQL	LQL	LQL	LQL	LQL	512
Phenanthrene	LQL	LQL	9.15	11.1	9.68	32
Phenol	794	1320	60.3	151	102	128
Prometon	LQL	LQL	LQL	LQL	LQL	256
Pyrene	LQL	LQL	LQL	LQL	4.51	32
Skatol	LQL	LQL	LQL	LQL	LQL	64
Stigmastanol (m)	LQL	321	233	LQL	220	512
Γetrachloroethylene (m)	LQL	LQL	LQL	LQL	30	256
Fonalide (AHTN)	LQL	LQL	LQL	LQL	LQL	62.7
Γri(2-chloroethyl)phosphate	LQL	LQL	LQL	LQL	LQL	256
Γri(dichlorisopropyl)phosphate	LQL	LQL	45.4	LQL	LQL	512
Tributylphosphate	LQL	LQL	LQL	LQL	LQL	64
Triclosan	LQL	LQL	LQL	LQL	LQL	512
Triphenyl phosphate	LQL	LQL	LQL	LQL	LQL	128
Surrogates						
decafluorobiphenyl	89.5	95.05	90.86	89.84	96.48	
d9-Caffiene	100.62	103.29	101.98	93.73	105.54	
d10 - fluoranthene	97.79	96.99	94.39	90.65	103.24	
d16 bisphenol A	106.37	108.04	105.33	42.89	103.68	

Note: Quantitation level based on lowest standard; two POCIS disks were deployed at each site; m, highly variable compound; LQL, not detected above quantitation level; all results below quantitation level are considered estimated. Surrogates are internal standards used to measure extraction efficiency.

Appendix A. Raw data from deployment of POCIS in five locations in the STEER, February 2012 (continued).

	NWQL spike	NWQL blank	POCIS field blank	POCIS Fab Blank
Compound	% Recovery	ng/ampoule	ng/ampoule	ng/ampoule
Indole	88.95	LQL	LQL	LQL
Isoborneol	77.04	LQL	LQL	LQL
Isophorone	90.89	LQL	LQL	LQL
Isoquinoline	94.51	LQL	LQL	LQL
Menthol	89.43	LQL	LQL	LQL
Metalaxyl	90.15	LQL	LQL	LQL
Methyl salicylate	93.49	LQL	24	LQL
Metolachlor	85.22	LQL	LQL	LQL
N,N-diethyltoluamide (DEET)	96.6	LQL	LQL	LQL
Naphthalene	81.79	LQL	11.2	9.77
NPEO1 (m)	108.93	LQL	LQL	LQL
NPEO2 (m)	97.71	LQL	LQL	LQL
OPEO1 (m)	87.52	LQL	LQL	LQL
OPEO2 (m)	95.86	LQL	LQL	LQL
Para-cresol	89.66	LQL	LQL	LQL
Para-nonylphenol (m)	73.82	LQL	LQL	LQL
PBDE-47 (m)	84.19	LQL	LQL	LQL
Pentachlorophenol (m)	100.12	LQL	LQL	LQL
Phenanthrene	78.45	LQL	6.34	8.38
Phenol	87.96	LQL	45.9	33.6
Prometon	89.04	LQL	LQL	LQL
Pyrene	82.83	LQL	LQL	LQL
Skatol	86.53	LQL	LQL	LQL
Stigmastanol (m)	89.9	LQL	LQL	LQL
Tetrachloroethylene (m)	57.1	LQL	LQL	LQL
Tonalide (AHTN)	84.5	LQL	LQL	LQL
Tri(2-chloroethyl)phosphate	77.44	LQL	LQL	LQL
Tri(dichlorisopropyl)phosphate	84.29	LQL	LQL	LQL
Tributylphosphate	92.18	LQL	LQL	LQL
Triclosan	89.77	LQL	LQL	LQL
Triphenyl phosphate	83.65	LQL	LQL	17.2
Surrogates				
decafluorobiphenyl	92.53	92.17	91.2	96.71
d9-Caffiene	95.65	79.8	101.74	100.9
d10 - fluoranthene	95.59	94.81	100.45	103.04
d16 bisphenol A	102.05	56.4	102.35	94.5

Note: Quantitation level based on lowest standard; two POCIS disks were deployed at each site; m, highly variable compound; LQL, not detected above quantitation level; all results below quantitation level are considered estimated. Surrogates are internal standards used to measure extraction efficiency; NWQL, National Water Quality Laboratory.

Appendix B. Raw data from deployment of POCIS in Turpentine Gut in May 2010.

-		Report Level				
	Turpentine Gut	based on lowest standard (0.16)	Lab Solution Spike	Lab procedure Blank	Equipment Blank	Field Blank
Compound	ng/ampoule	ng/ampoule	% Recovery	ng/ampoule	ng/ampoule	ng/ampoule
1.4-Dichlorobenzene	++	130	96.2	++	++	++
1-Methylnapthalene	++	64	92.2	++	++	++
2,6-Dimethylnapthalene	++	64	93.6	++	++	++
2-Methylnapthalene	++	64	94.5	++	++	++
3,4-Dichlorophenyl isocyanate	++	1000	45.3	++	++	++
3-Beta-coprostanol	220	510	85.7	++	++	++
4-Cumylphenol	++	64	104.5	++	++	++
4-n-Octylphenol	++	32	93.5	++	++	++
4-Tert-octylphenol	130	32	83.5	++	++	++
5-Methyl-1H-benzotriazole	E 830	510	84.9	++	++	++
Acetophenone	210	130	93.5	++	++	++
Anthracene	++	32	88.9	++	++	++
Anthraquinone	++	64	107.6	++	++	++
Atrazine	++	260	95.3	++	++	++
Benzo(a)pyrene	++	32	91.6	++	++	++
Benzophenone	46	130	95.1	++	20	24
Beta-sitosterol	670	1000	98.2	++	++	++
ВНА	++	260	89.1	++	++	++
Bisphenol A	250	64	89.9	++	U-Deleted	U-Deleted
Bromacil	++	260	94.7	++	++	++
Bromoform	++	260	93.1	++	++	++
Caffeine	++	130	95.1	++	12	++
Camphor	200	130	93.2	++	++	++
Carbaryl	++	130	93.6	++	++	++
Carbazole	++	32	96.7	++	++	++
Chlorpyrifos	++	510	93.6	++	++	++
Cholesterol	1600	510	87.9	++	++	++
Cotinine	++	130	96.2	++	++	++
Cumene	++	64	94.1	++	++	++
Diazinon	++	510	89.3	++	++	++
Dichlorvos	++	130	85.4	++	++	++
Diethyl phthalate	480	64	87.1	++	700	120
Diethylhexyl phthalate	3000	64	91.5	++	3300	3500
d-Limonene	160	260	101.4	++	++	++
Ethanol,2-butoxy-,phosphate	1600	1000	89.0	++	++	++
Ethyl citrate	++	64	90.0	++	++	++
Fluoranthene	++	32	98.5	++	5.4	4.8
Galaxolide (HHCB)	250	63	93.4	++	12	9.6

Note: Reporting level based on lowest standard; two POCIS disks were deployed at each site; ++, not detected above reporting leve; E, estimated due to some chromatographic interference; <, raised report level - chromatographic interference; U-deleted - bisphenol A due to uncertainty of recovery due to no labeled bisphenol A surrogate recovery. Surrogates are internal standards used to measure extraction efficiency.

Appendix B. Raw data from deployment of POCIS in Turpentine Gut in May 2010 (continued).

-		Report Level				
	Turpentine Gut	based on lowest standard (0.16)	Lab Solution Spike	Lab procedure Blank	Equipment Blank	Field Blank
Compound	ng/ampoule	ng/ampoule	% Recovery	ng/ampoule	ng/ampoule	ng/ampoule
Indole	620	64	95.3	++	++	++
Isoborneol	++	130	86.8	++	++	++
Isophorone	< 71	64	82.8	++	++	++
Isoquinoline	++	64	90.5	++	++	++
Menthol	340	510	101.0	++	++	++
Metalaxyl	++	260	99.3	++	++	++
Methyl salicylate	62	130	98.0	++	36	24
Metolachlor	++	64	94.9	++	++	++
N,N-diethyltoluamide (DEET)	1500	64	96.9	++	10	++
Naphthalene	30	32	93.6	++	++	++
NPEO1	++	510	107.9	++	++	++
NPEO2	++	1000	97.3	++	++	++
OPEO1	< 170	63	81.4	++	++	++
OPEO2	130	87	63.4	++	++	++
Para-cresol	3000	130	98.6	++	++	++
Para-nonylphenol	++	460	82.7	++	++	++
PBDE-47	++	68	89.7	++	++	++
Pentachlorophenol	81	510	97.5	++	++	++
Phenanthrene	++	32	93.8	++	9.5	9.2
Phenol	210	130	102.7	++	++	++
Prometon	++	260	96.1	++	++	++
Pyrene	++	32	96.4	++	3.1	2.8
Skatol	75	64	95.7	++	++	++
Stigmastanol	280	510	89.7	++	++	++
Tetrachloroethylene	++	260	75.4	++	++	++
Tonalide (AHTN)	44	63	91.7	++	++	++
Tri(2-chloroethyl)phosphate	200	260	85.2	++	++	++
Tri(dichlorisopropyl)phosphate	480	510	93.5	++	++	++
Tributylphosphate	72	64	71.8	++	++	++
Triclosan	++	510	91.1	++	++	++
Triphenyl phosphate	++	130	96.0	++	++	++
Method Surrogates						
DECAFLUOROBIPHENYL	87.37		92.6	83.74	84.64	95.72
d9-CAFFEINE	104.29		92.5	79.11	110.76	107.68
d10-FLUORANTHENE	99.26		96.0	92.75	117.03	110.74
d16-BISPHENOL A	114.85		87.8	60.65	0	0

Note: Reporting level based on lowest standard; two POCIS disks were deployed at each site; ++, not detected above reporting leve; E, estimated due to some chromatographic interference; <, raised report level - chromatographic interference; U-deleted - bisphenol A due to uncertainty of recovery due to no labeled bisphenol A surrogate recovery. Surrogates are internal standards used to measure extraction efficiency.



U.S. Department of Commerce Rebecca Blank, *Deputy Secretary*

National Oceanic and Atmospheric Administration Kathryn Sullivan, *Acting Under Secretary for Oceans and Atmosphere*

National Ocean Service

Holly Bamford, Assistant Administrator for Ocean Service and Coastal Zone Management



The mission of the National Centers for Coastal Ocean Science is to provide managers with scientific information and tools needed to balance society's environmental, social and economic goals. For more information, visit: http://www.coastalscience.noaa.gov/.



